# WHITE CITY REDEVELOPMENT 30 ALMA STREET, PADDINGTON, NSW

SITE LOCATION

WOOLLAHRA COUNCIL AUSTRALIA

# DETAILED DA APPLICATION

# 30 ALMA STREET, PADDINGTON, NSW IOR NO 5660

WING LIST			DRA	WING LIST		
LAYOUT ID	LAYOUT NAME	CURRENT REVISION		LAYOUT ID	LAYOUT NAME	CUR
			3000	ELEVATIONS	OLUB ELEVATIONS	
3D DRAWINGS	T	1		3001	CLUB ELEVATIONS	(
0201	3D DRAWING & RENDERS	01		3002	CLUB ELEVATIONS	
0202	3D DRAWING & RENDERS	01		3003	CLUB ELEVATIONS	(
0203	3D DRAWING & RENDERS	01		3004	GYM ELEVATIONS	(
0204	3D DRAWING & RENDERS	01		3005	GYM ELEVATIONS	(
0205	3D DRAWING & RENDERS	01				
0206	3D DRAWING & RENDERS	01	3100	SECTIONS	00-00-00-00	_
0207	3D DRAWING & RENDERS	01		3101	SECTIONS	\ \ \
0208	3D DRAWING & RENDERS	01	)	3102	SECTIONS	
0209	3D DRAWING & RENDERS	01		3103	SECTIONS	(
0210	3D DRAWING & RENDERS	01		3104	SÉCTIONS	
SITE PLANS			6000	SCHEDULES		
1001	LOCATION PLAN 1	01		6001	MATERIALS SCHEDULE	C
1002	LOCATION PLAN 2	01		10001	W	
1003	SITE PLAN	01	7000	HEDITAGE INT	ERPRETATION	
1004	SURVEY PLAN	01	7000			(
1005	SITE ANALYSIS	01		7001	HERITAGE INTERPRETATION STRATEGY 1	(
	ENVELOPE COMPARISON			7002	HERITAGE INTERPRETATION STRATEGY 2	(
	LENVELUPE CUMPARISUN	01		7003	HERITAGE INTERPRETATION STRATEGY 3	C
1006						
	EMOLITION PLANS		10000		INFORMATION	
		01	10000		INFORMATION NORTHERN BOUNDARY / CREEK DIAGRAMS	0
EXISTING & DE	EMOLITION PLANS	01	10000	) ADDITIONAL		
EXISTING & DE	EMOLITION PLANS  EXISTING & DEMOLITION PLAN	01	10000	ADDITIONAL 10006	NORTHERN BOUNDARY / CREEK DIAGRAMS	(
EXISTING & DE	EMOLITION PLANS  EXISTING & DEMOLITION PLAN	01	10000	10006 10007	NORTHERN BOUNDARY / CREEK DIAGRAMS NORTHERN BOUNDARY / CREEK DIAGRAMS	C
EXISTING & DE	EMOLITION PLANS  EXISTING & DEMOLITION PLAN  5 1:500		10000	10006 10007 10008 10016	NORTHERN BOUNDARY / CREEK DIAGRAMS NORTHERN BOUNDARY / CREEK DIAGRAMS NORTHERN BOUNDARY / CREEK DIAGRAMS	(
EXISTING & DE 1201  FLOOR PLANS 2010	EMOLITION PLANS  EXISTING & DEMOLITION PLAN  5 1:500  FLOOR PLAN - GROUND FLOOR	02 02	10000	10006 10007 10008	NORTHERN BOUNDARY / CREEK DIAGRAMS NORTHERN BOUNDARY / CREEK DIAGRAMS NORTHERN BOUNDARY / CREEK DIAGRAMS DETAILED SECTION - AMENDED RETAINING WALL	(
EXISTING & DE 1201  FLOOR PLANS 2010 2011	EMOLITION PLANS  EXISTING & DEMOLITION PLAN  5 1:500  FLOOR PLAN - GROUND FLOOR  FLOOR PLAN - LEVEL 01	02	10000	10006 10007 10008 10016	NORTHERN BOUNDARY / CREEK DIAGRAMS NORTHERN BOUNDARY / CREEK DIAGRAMS NORTHERN BOUNDARY / CREEK DIAGRAMS DETAILED SECTION - AMENDED RETAINING WALL DETAILED PLAN - SITE LINES AT GLENMORE	
EXISTING & DE 1201  FLOOR PLANS 2010 2011 2012 2013	EMOLITION PLANS  EXISTING & DEMOLITION PLAN  5 1:500  FLOOR PLAN - GROUND FLOOR  FLOOR PLAN - LEVEL 01  FLOOR PLAN - LEVEL 02  FLOOR PLAN - LEVEL 03	02 02 02	10000	10006 10007 10008 10016	NORTHERN BOUNDARY / CREEK DIAGRAMS NORTHERN BOUNDARY / CREEK DIAGRAMS NORTHERN BOUNDARY / CREEK DIAGRAMS DETAILED SECTION - AMENDED RETAINING WALL DETAILED PLAN - SITE LINES AT GLENMORE	(
EXISTING & DE 1201  FLOOR PLANS 2010 2011 2012 2013 FLOOR PLANS	EMOLITION PLANS  EXISTING & DEMOLITION PLAN  6 1:500  FLOOR PLAN - ĞROUND FLOOR  FLOOR PLAN - LEVEL 01  FLOOR PLAN - LEVEL 02  FLOOR PLAN - LEVEL 03	02 02 02 02 02	10000	10006 10007 10008 10016	NORTHERN BOUNDARY / CREEK DIAGRAMS NORTHERN BOUNDARY / CREEK DIAGRAMS NORTHERN BOUNDARY / CREEK DIAGRAMS DETAILED SECTION - AMENDED RETAINING WALL DETAILED PLAN - SITE LINES AT GLENMORE	0
EXISTING & DE 1201  FLOOR PLANS 2010 2011 2012 2013  FLOOR PLANS 2050	EMOLITION PLANS  EXISTING & DEMOLITION PLAN  5 1:500  FLOOR PLAN - GROUND FLOOR  FLOOR PLAN - LEVEL 01  FLOOR PLAN - LEVEL 02  FLOOR PLAN - LEVEL 03  5 1:200  DETAILED FLOOR PLAN - GROUND FLOOR (CLUB)	02 02 02 02 02	10000	10006 10007 10008 10016	NORTHERN BOUNDARY / CREEK DIAGRAMS NORTHERN BOUNDARY / CREEK DIAGRAMS NORTHERN BOUNDARY / CREEK DIAGRAMS DETAILED SECTION - AMENDED RETAINING WALL DETAILED PLAN - SITE LINES AT GLENMORE	(
EXISTING & DE 1201  FLOOR PLANS 2010 2011 2012 2013 FLOOR PLANS	EMOLITION PLANS  EXISTING & DEMOLITION PLAN  6 1:500  FLOOR PLAN - ĞROUND FLOOR  FLOOR PLAN - LEVEL 01  FLOOR PLAN - LEVEL 02  FLOOR PLAN - LEVEL 03  6 1:200  DETAILED FLOOR PLAN - GROUND FLOOR (CLUB)	02 02 02 02 02	10000	10006 10007 10008 10016	NORTHERN BOUNDARY / CREEK DIAGRAMS NORTHERN BOUNDARY / CREEK DIAGRAMS NORTHERN BOUNDARY / CREEK DIAGRAMS DETAILED SECTION - AMENDED RETAINING WALL DETAILED PLAN - SITE LINES AT GLENMORE	(
EXISTING & DE 1201  FLOOR PLANS 2010 2011 2012 2013  FLOOR PLANS 2050	EMOLITION PLANS  EXISTING & DEMOLITION PLAN  5 1:500  FLOOR PLAN - GROUND FLOOR  FLOOR PLAN - LEVEL 01  FLOOR PLAN - LEVEL 02  FLOOR PLAN - LEVEL 03  5 1:200  DETAILED FLOOR PLAN - GROUND FLOOR (CLUB)	02 02 02 02 02	10000	10006 10007 10008 10016	NORTHERN BOUNDARY / CREEK DIAGRAMS NORTHERN BOUNDARY / CREEK DIAGRAMS NORTHERN BOUNDARY / CREEK DIAGRAMS DETAILED SECTION - AMENDED RETAINING WALL DETAILED PLAN - SITE LINES AT GLENMORE	(
EXISTING & DE 1201  FLOOR PLANS 2010 2011 2012 2013  FLOOR PLANS 2050 2051	EMOLITION PLANS  EXISTING & DEMOLITION PLAN  5 1:500  FLOOR PLAN - GROUND FLOOR  FLOOR PLAN - LEVEL 01  FLOOR PLAN - LEVEL 02  FLOOR PLAN - LEVEL 03  5 1:200  DETAILED FLOOR PLAN - GROUND FLOOR (CLUB)  DETAILED FLOOR PLAN - LEVEL 02 (CLUB)  DETAILED FLOOR PLAN - LEVEL 02 MEZZANINE	02 02 02 02 02 02	10000	10006 10007 10008 10016	NORTHERN BOUNDARY / CREEK DIAGRAMS NORTHERN BOUNDARY / CREEK DIAGRAMS NORTHERN BOUNDARY / CREEK DIAGRAMS DETAILED SECTION - AMENDED RETAINING WALL DETAILED PLAN - SITE LINES AT GLENMORE	(
EXISTING & DE 1201  FLOOR PLANS 2010 2011 2012 2013  FLOOR PLANS 2050 2051 2052	EMOLITION PLANS  EXISTING & DEMOLITION PLAN  5 1:500  FLOOR PLAN - GROUND FLOOR  FLOOR PLAN - LEVEL 01  FLOOR PLAN - LEVEL 02  FLOOR PLAN - LEVEL 03  5 1:200  DETAILED FLOOR PLAN - GROUND FLOOR (CLUB)  DETAILED FLOOR PLAN - LEVEL 02 (CLUB)  DETAILED FLOOR PLAN - LEVEL 02 MEZZANINE (CLUB)	02 02 02 02 02 02 02 02	10000	10006 10007 10008 10016	NORTHERN BOUNDARY / CREEK DIAGRAMS NORTHERN BOUNDARY / CREEK DIAGRAMS NORTHERN BOUNDARY / CREEK DIAGRAMS DETAILED SECTION - AMENDED RETAINING WALL DETAILED PLAN - SITE LINES AT GLENMORE	(
EXISTING & DE 1201  FLOOR PLANS 2010 2011 2012 2013  FLOOR PLANS 2050 2051 2052 2053	EMOLITION PLANS  EXISTING & DEMOLITION PLAN  5 1:500  FLOOR PLAN - ĞROUND FLOOR  FLOOR PLAN - LEVEL 01  FLOOR PLAN - LEVEL 02  FLOOR PLAN - LEVEL 03  5 1:200  DETAILED FLOOR PLAN - GROUND FLOOR (CLUB)  DETAILED FLOOR PLAN - LEVEL 02 (CLUB)  DETAILED FLOOR PLAN - LEVEL 02 MEZZANINE (CLUB)  DETAILED FLOOR PLAN - LEVEL 03 (CLUB)	02 02 02 02 02 02 02 02 02	10000	10006 10007 10008 10016	NORTHERN BOUNDARY / CREEK DIAGRAMS NORTHERN BOUNDARY / CREEK DIAGRAMS NORTHERN BOUNDARY / CREEK DIAGRAMS DETAILED SECTION - AMENDED RETAINING WALL DETAILED PLAN - SITE LINES AT GLENMORE	(
EXISTING & DE 1201  FLOOR PLANS 2010 2011 2012 2013  FLOOR PLANS 2050 2051 2052 2053 2054 2055	EMOLITION PLANS  EXISTING & DEMOLITION PLAN  5 1:500  FLOOR PLAN - GROUND FLOOR  FLOOR PLAN - LEVEL 01  FLOOR PLAN - LEVEL 02  FLOOR PLAN - LEVEL 03  5 1:200  DETAILED FLOOR PLAN - GROUND FLOOR (CLUB)  DETAILED FLOOR PLAN - LEVEL 02 (CLUB)  DETAILED FLOOR PLAN - LEVEL 02 MEZZANINE (CLUB)  DETAILED FLOOR PLAN - LEVEL 03 (CLUB)  DETAILED FLOOR PLAN - LEVEL 03 (CLUB)  DETAILED FLOOR PLAN - ROOF PLAN (CLUB)  DETAILED FLOOR PLAN - ROOF PLAN (CLUB)	02 02 02 02 02 02 02 02 02 02 02 02	10000	10006 10007 10008 10016	NORTHERN BOUNDARY / CREEK DIAGRAMS NORTHERN BOUNDARY / CREEK DIAGRAMS NORTHERN BOUNDARY / CREEK DIAGRAMS DETAILED SECTION - AMENDED RETAINING WALL DETAILED PLAN - SITE LINES AT GLENMORE	0
EXISTING & DE 1201  FLOOR PLANS 2010 2011 2012 2013  FLOOR PLANS 2050 2051 2052 2053 2054 2055 2056	EMOLITION PLANS  EXISTING & DEMOLITION PLAN  3 1:500  FLOOR PLAN - GROUND FLOOR  FLOOR PLAN - LEVEL 01  FLOOR PLAN - LEVEL 02  FLOOR PLAN - LEVEL 03  3 1:200  DETAILED FLOOR PLAN - GROUND FLOOR (CLUB)  DETAILED FLOOR PLAN - LEVEL 02 (CLUB)  DETAILED FLOOR PLAN - LEVEL 02 MEZZANINE (CLUB)  DETAILED FLOOR PLAN - LEVEL 03 (CLUB)  DETAILED FLOOR PLAN - ROOF PLAN (CLUB)  DETAILED FLOOR PLAN - ROOF PLAN (CLUB)  DETAILED FLOOR PLAN - GROUND FLOOR (GYM)  DETAILED FLOOR PLAN - LEVEL 01 (GYM)	02 02 02 02 02 02 02 02 02 02 02 02 02	10000	10006 10007 10008 10016	NORTHERN BOUNDARY / CREEK DIAGRAMS NORTHERN BOUNDARY / CREEK DIAGRAMS NORTHERN BOUNDARY / CREEK DIAGRAMS DETAILED SECTION - AMENDED RETAINING WALL DETAILED PLAN - SITE LINES AT GLENMORE	0
EXISTING & DE 1201  FLOOR PLANS 2010 2011 2012 2013  FLOOR PLANS 2050 2051 2052 2053 2054 2055	EMOLITION PLANS  EXISTING & DEMOLITION PLAN  5 1:500  FLOOR PLAN - GROUND FLOOR  FLOOR PLAN - LEVEL 01  FLOOR PLAN - LEVEL 02  FLOOR PLAN - LEVEL 03  5 1:200  DETAILED FLOOR PLAN - GROUND FLOOR (CLUB)  DETAILED FLOOR PLAN - LEVEL 02 (CLUB)  DETAILED FLOOR PLAN - LEVEL 02 MEZZANINE (CLUB)  DETAILED FLOOR PLAN - LEVEL 03 (CLUB)  DETAILED FLOOR PLAN - LEVEL 03 (CLUB)  DETAILED FLOOR PLAN - ROOF PLAN (CLUB)  DETAILED FLOOR PLAN - ROOF PLAN (CLUB)	02 02 02 02 02 02 02 02 02 02 02 02	10000	10006 10007 10008 10016	NORTHERN BOUNDARY / CREEK DIAGRAMS NORTHERN BOUNDARY / CREEK DIAGRAMS NORTHERN BOUNDARY / CREEK DIAGRAMS DETAILED SECTION - AMENDED RETAINING WALL DETAILED PLAN - SITE LINES AT GLENMORE	0

01



## COTTEEPARKER ()

SUN STUDIES

GFA SCHEDULE

SYDNEY **T** 61 2 9366 1133 COTTEE PARKER ARCHITECTS PTY LTD ABN 77 010 924 106 COTTEEPARKER.COM.AU

2800 DIAGRAMS







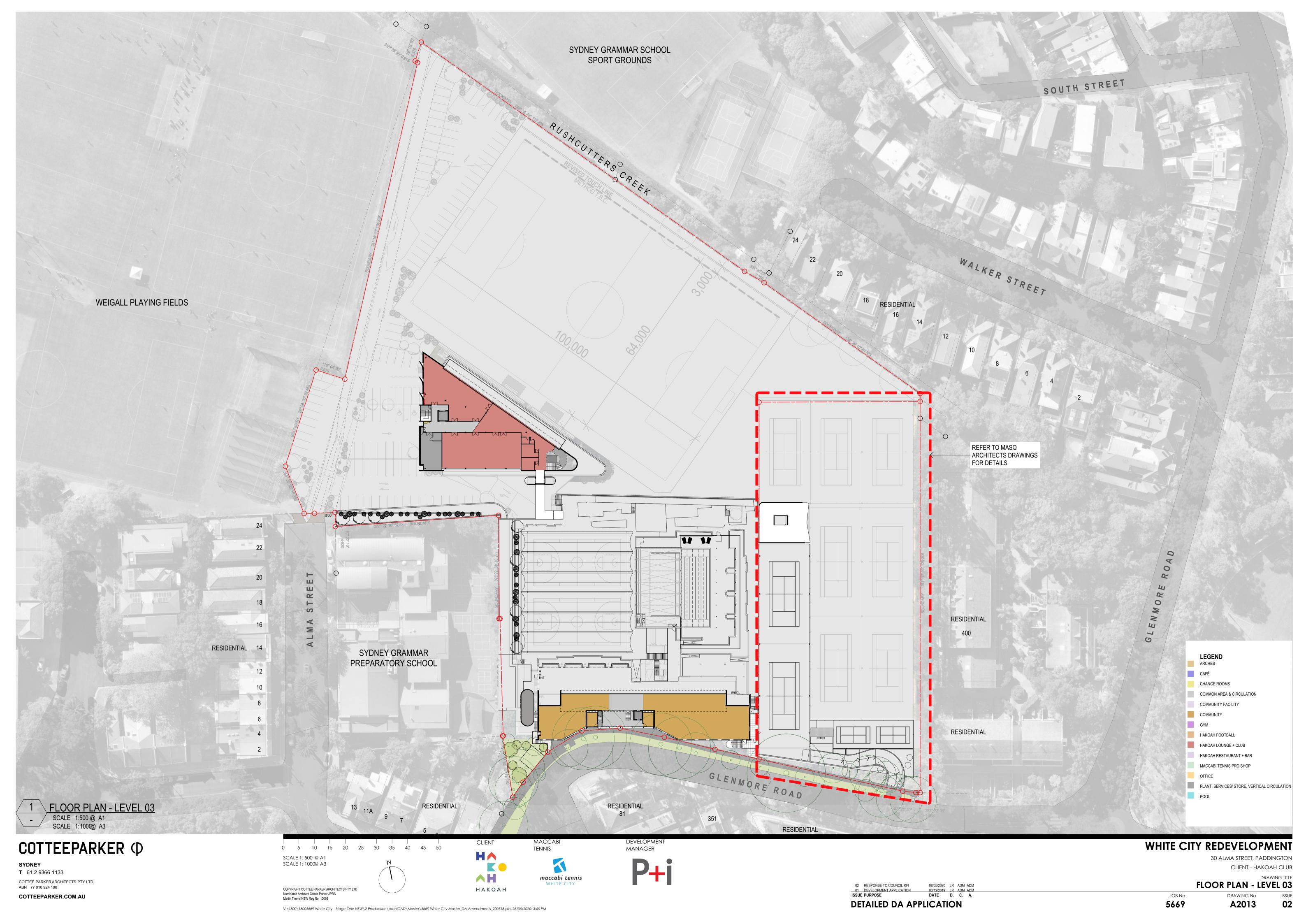
30 ALMA STREET, PADDINGTON CLIENT - HAKOAH CLUB

COPYRIGHT COTTEE PARKER ARCHITECTS PTY LTD

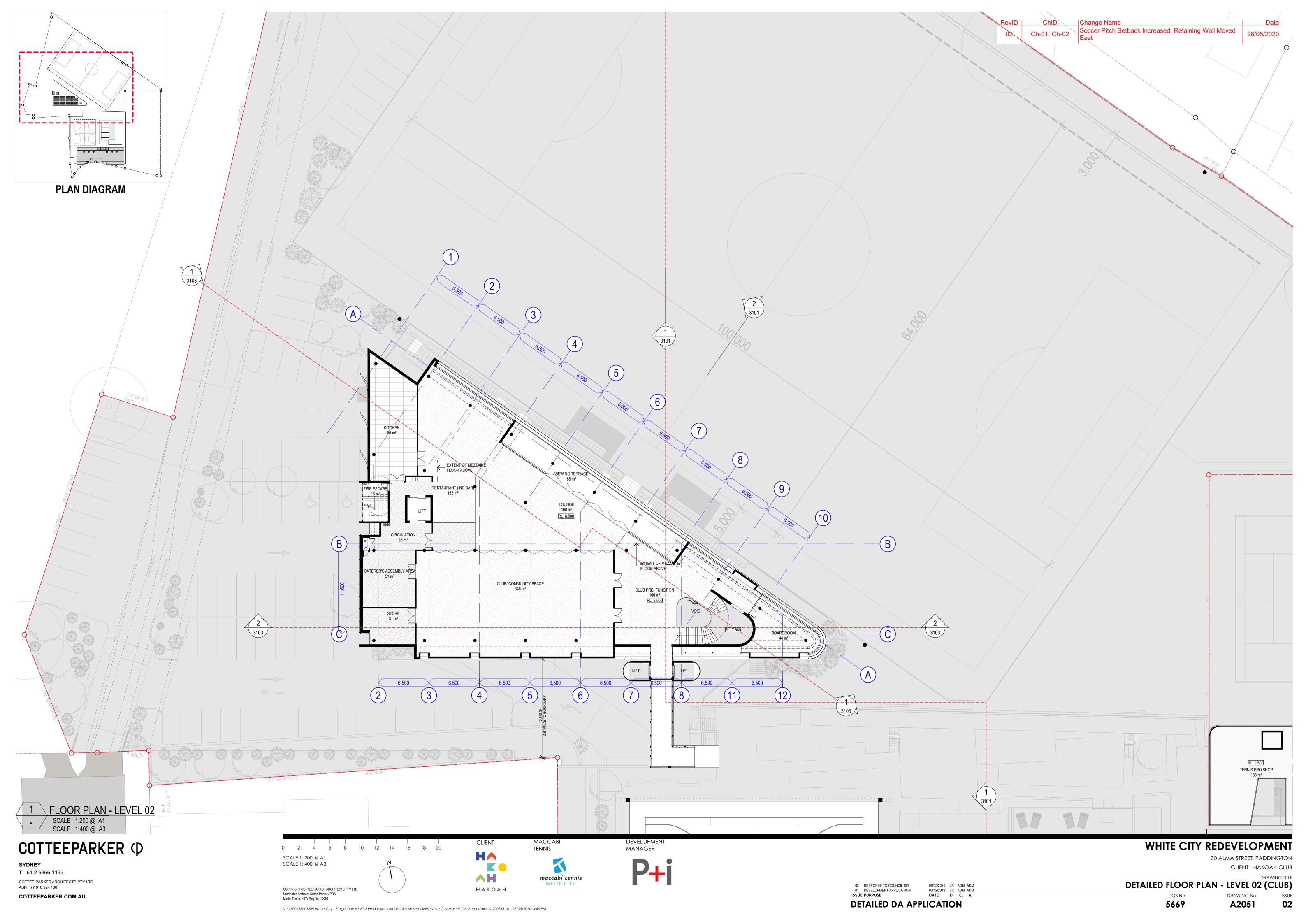


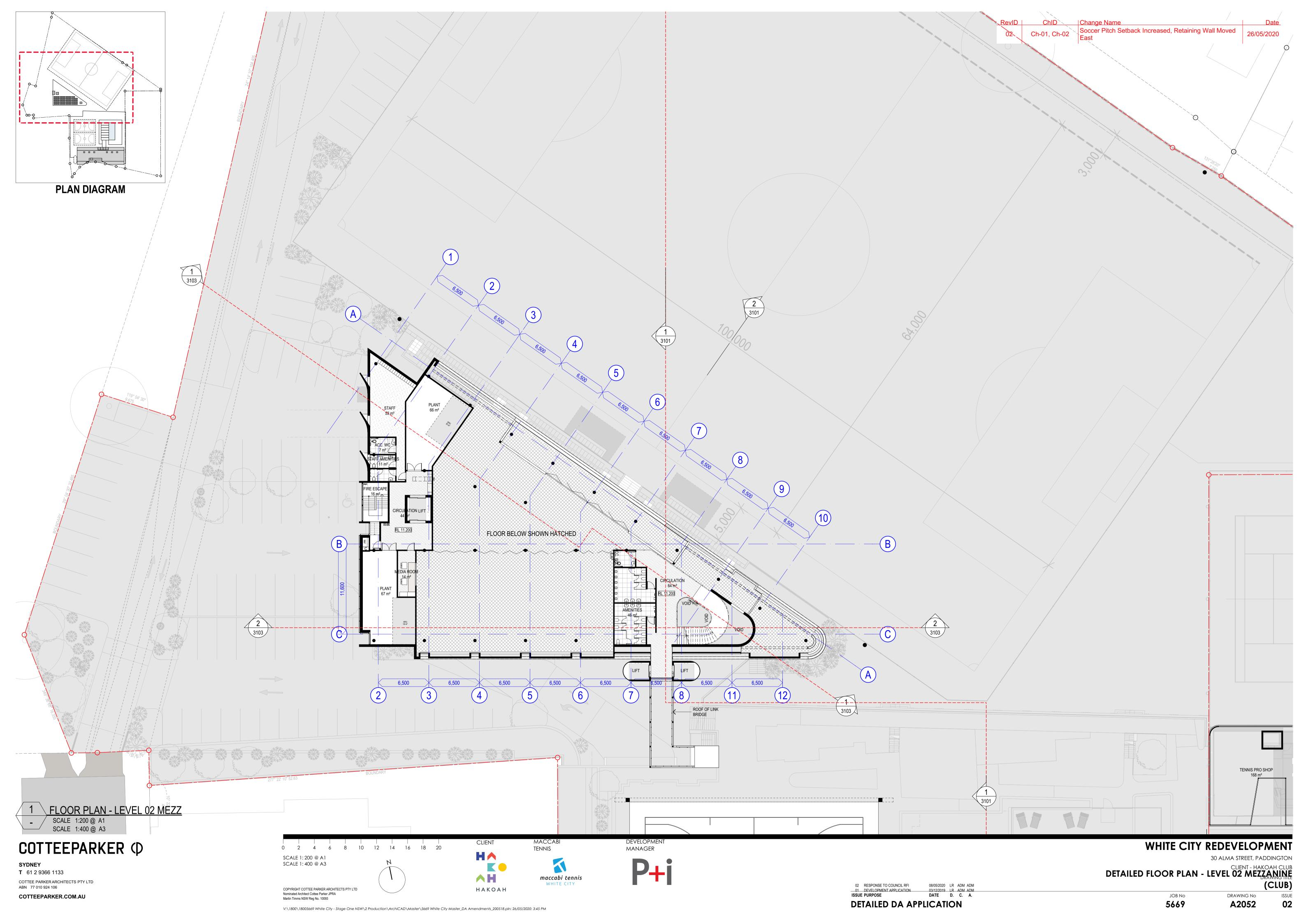


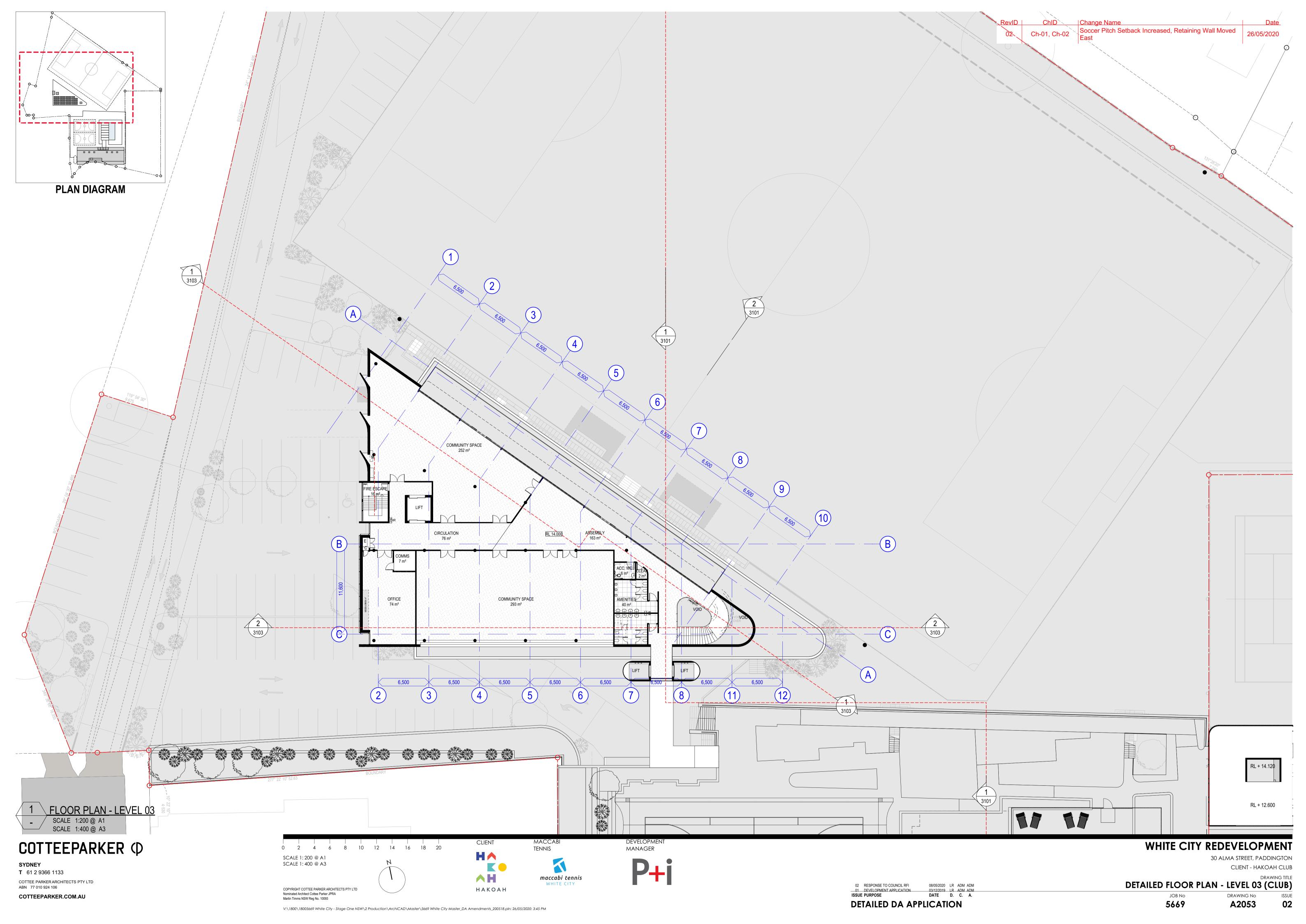


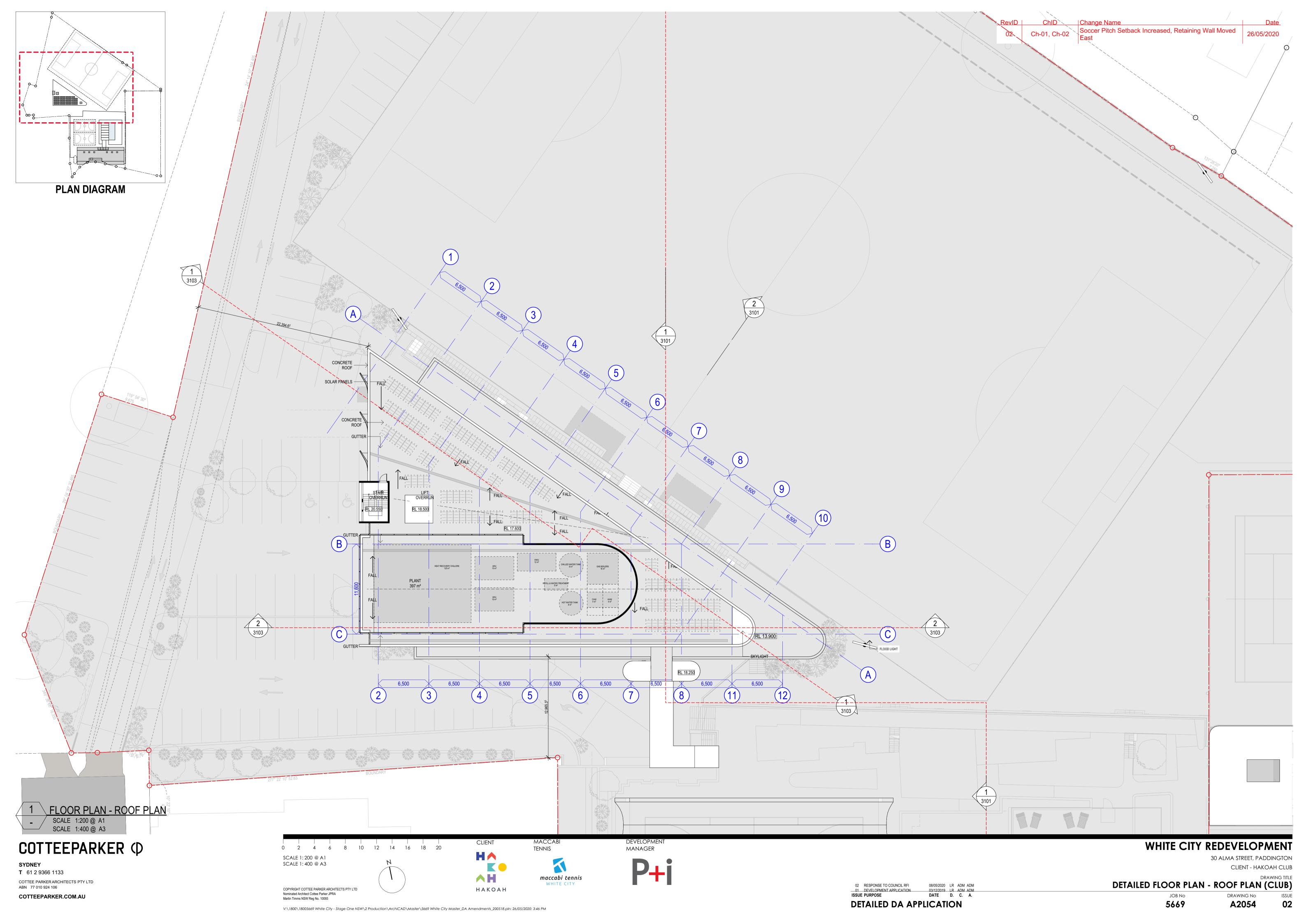


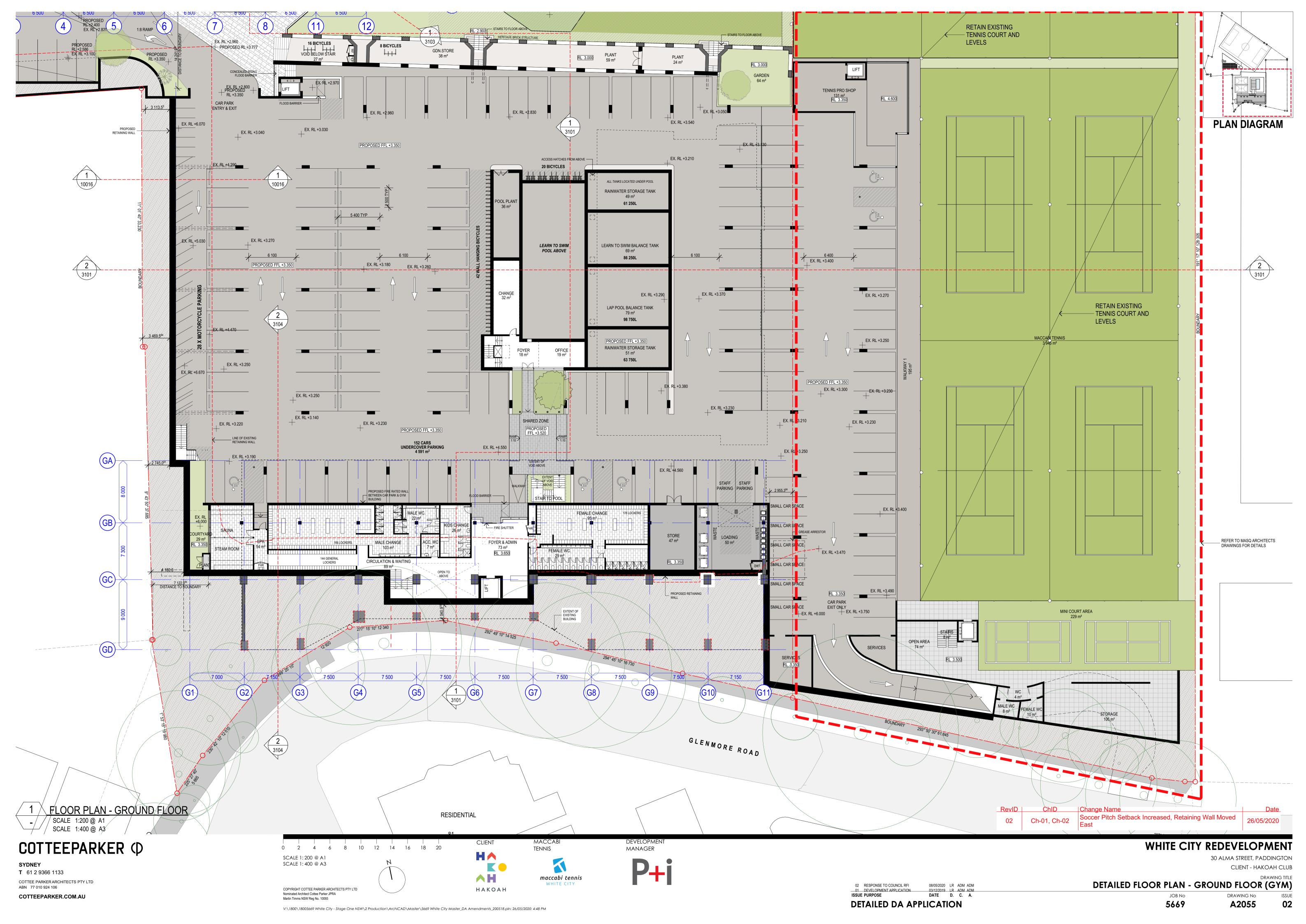


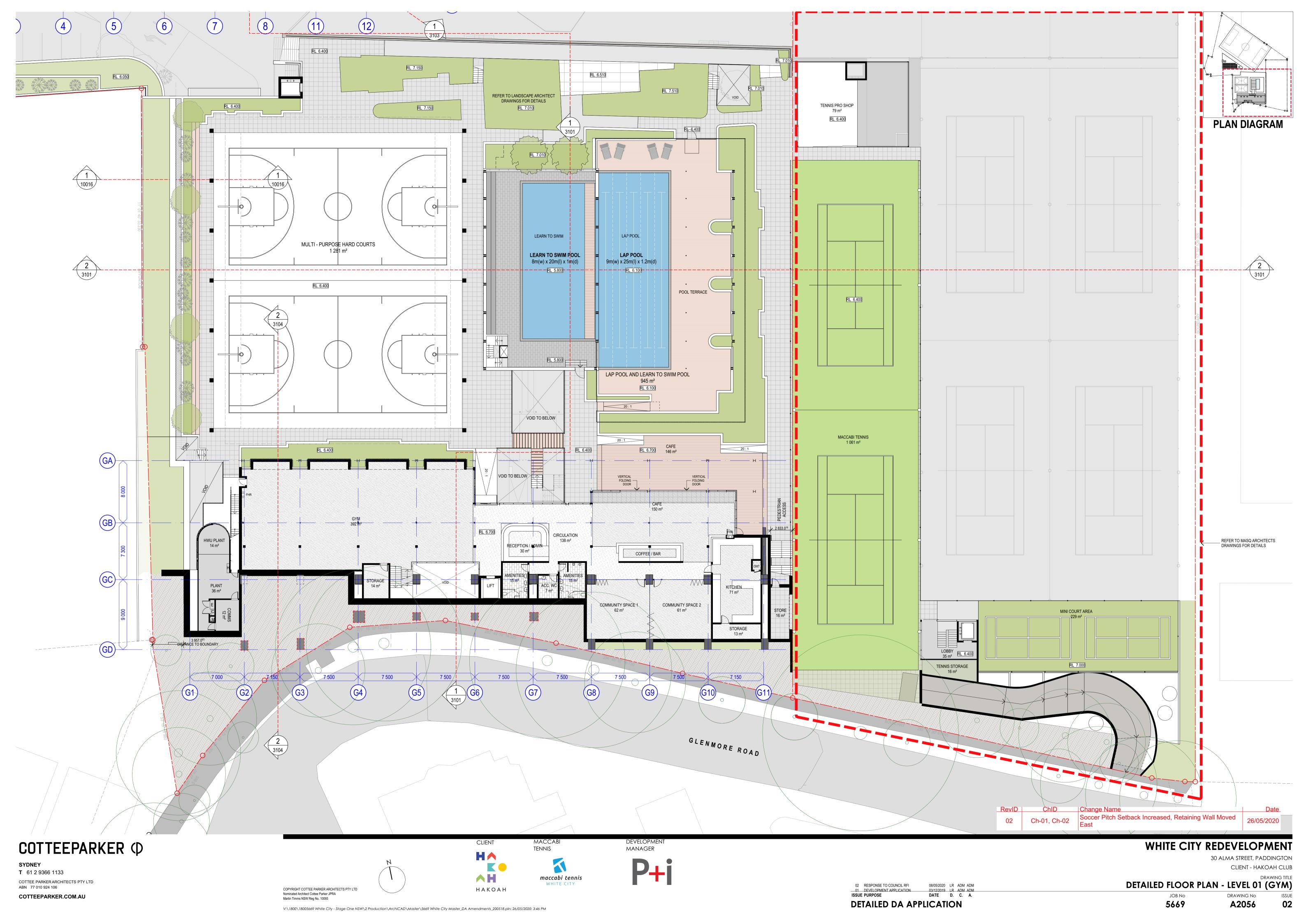


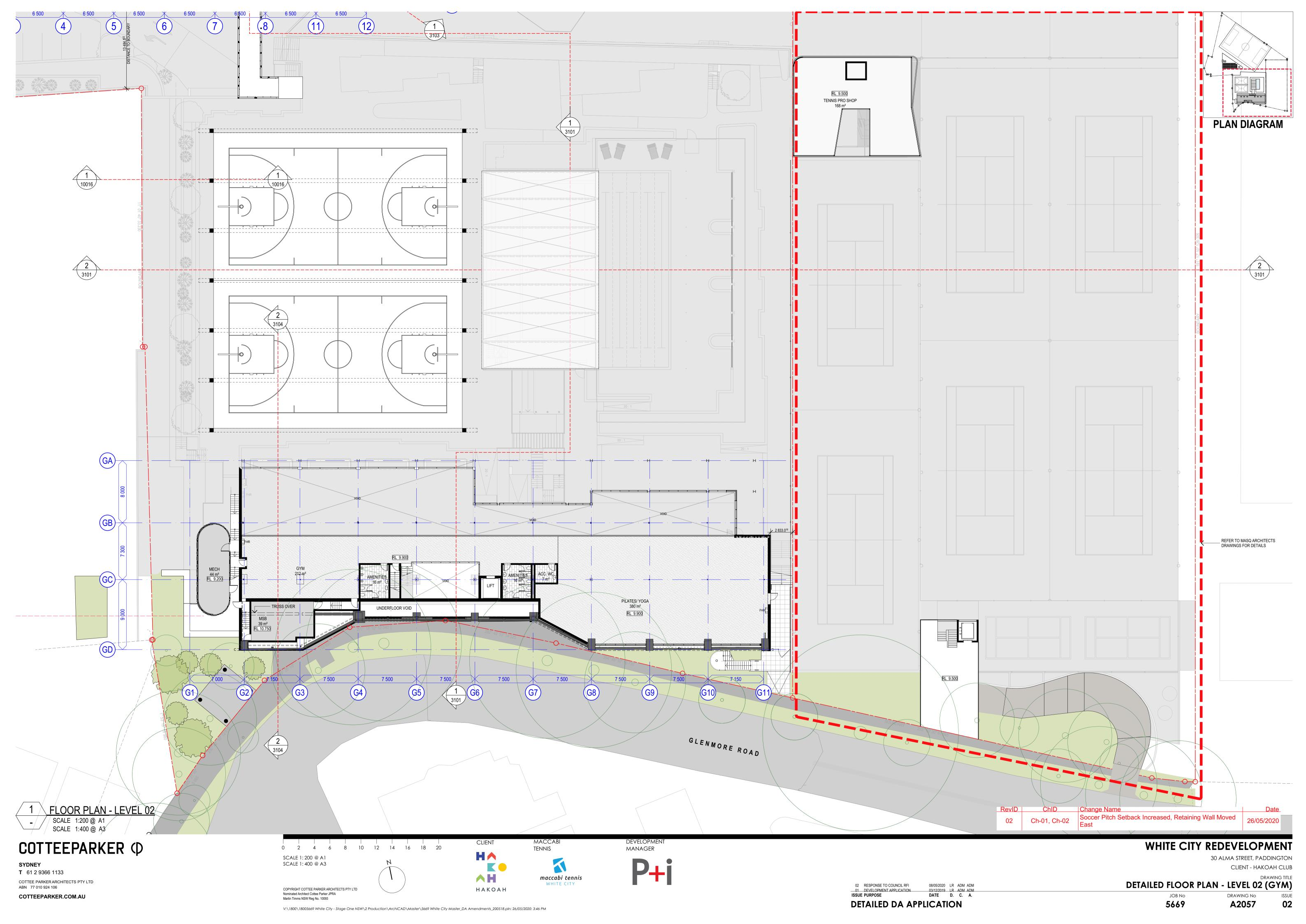


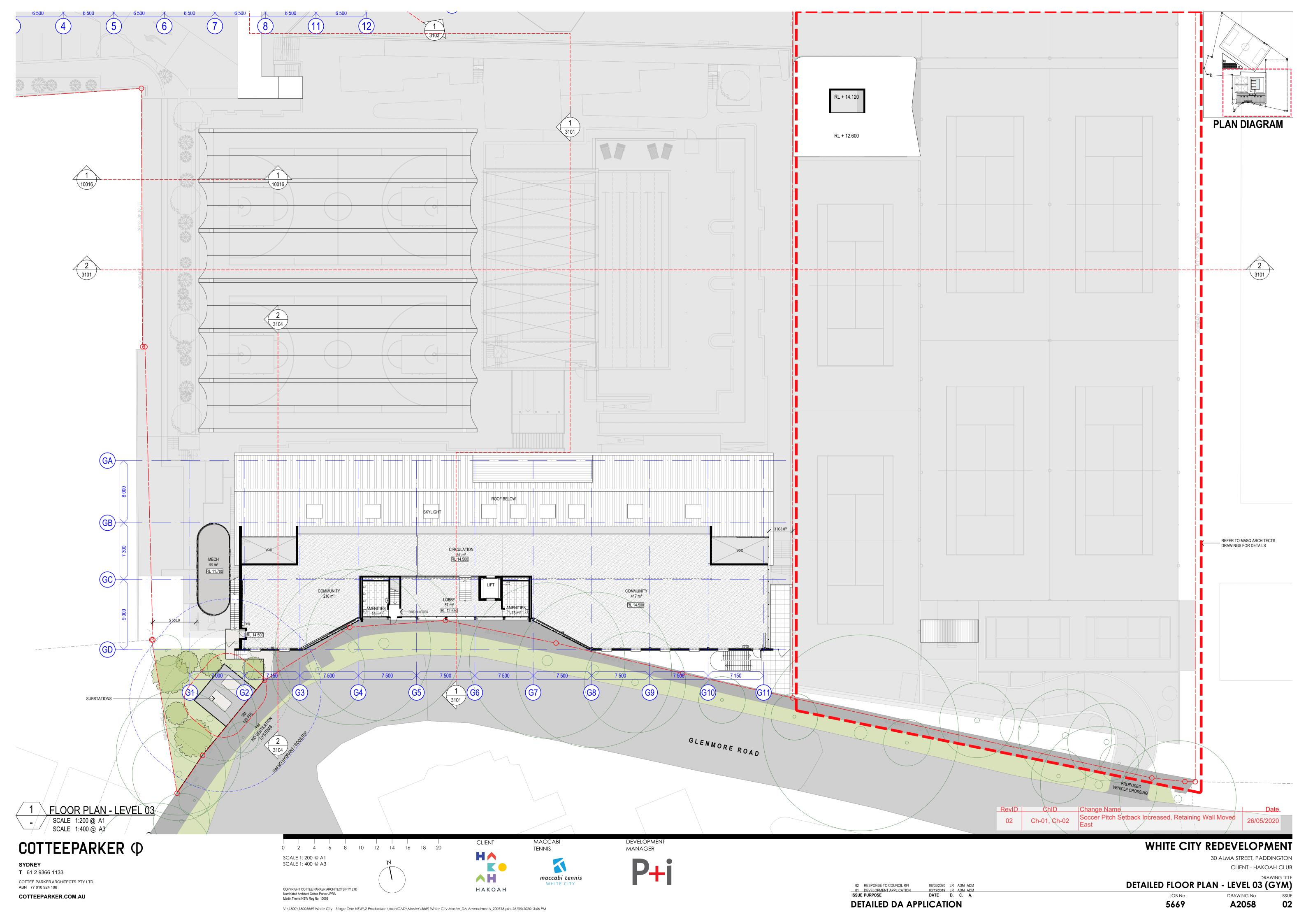


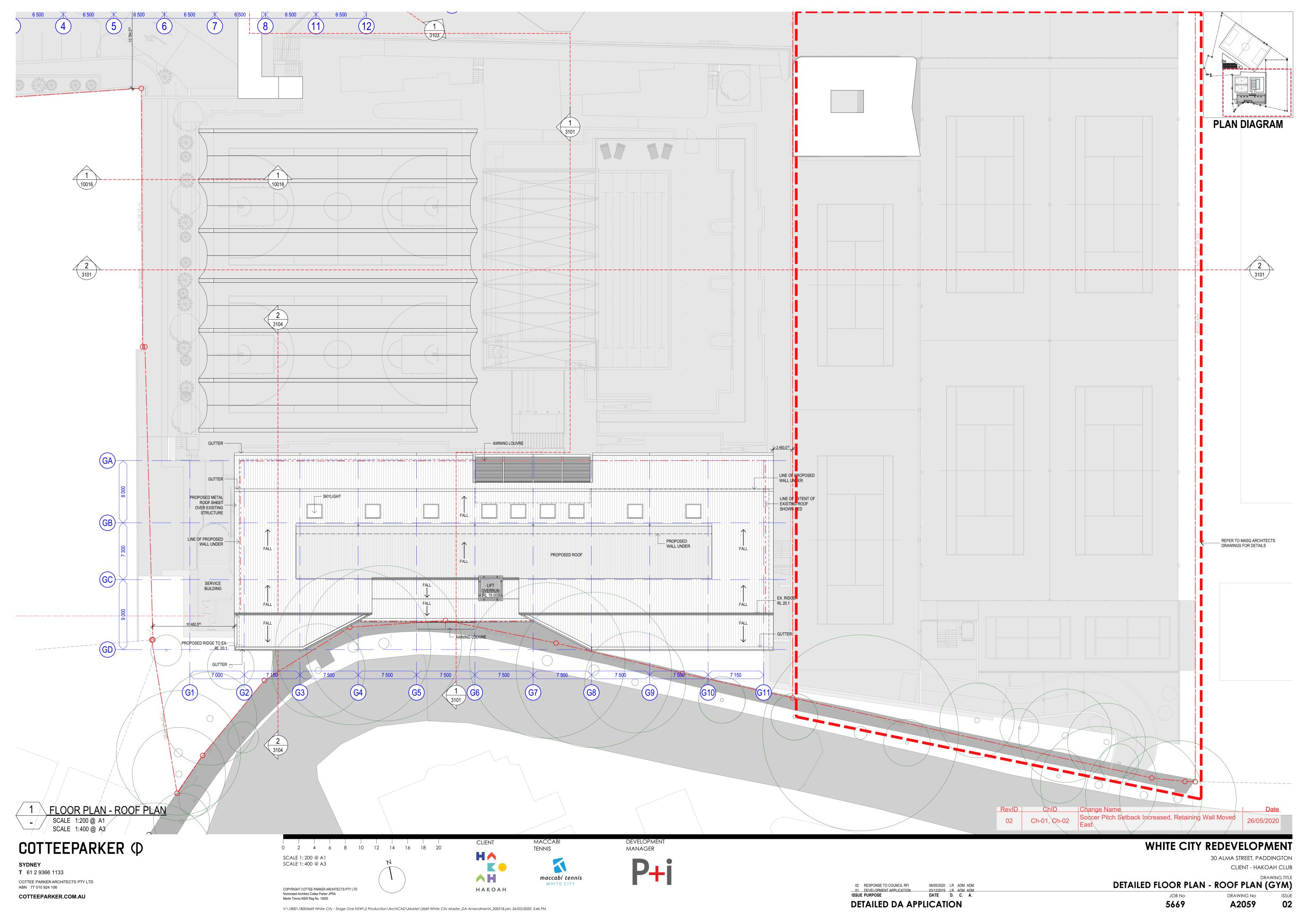


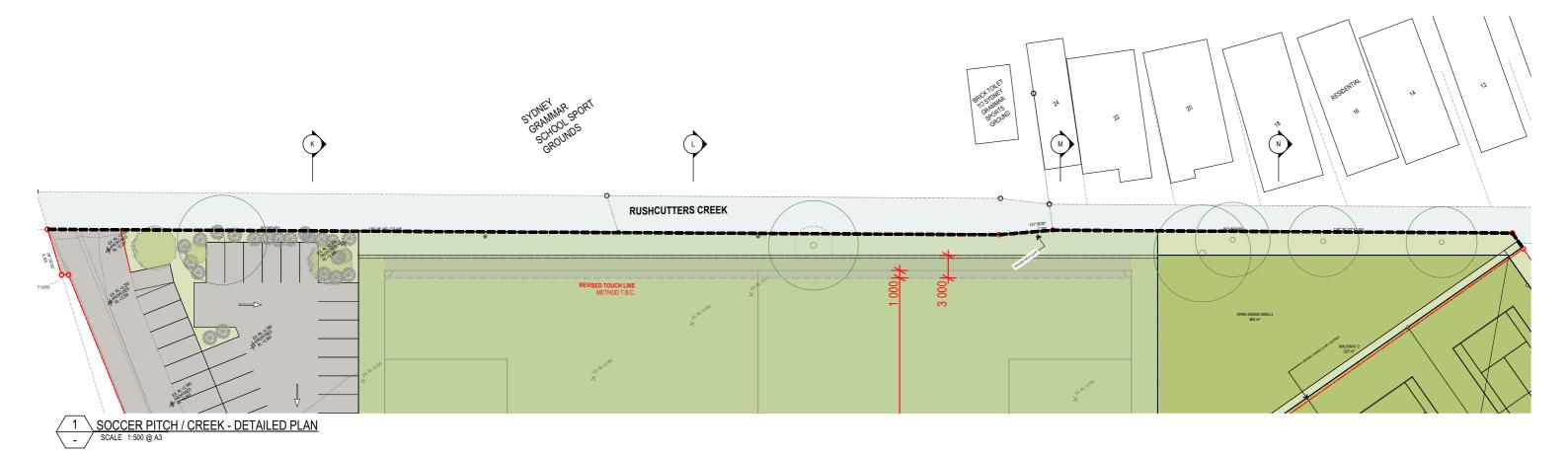












COTTEEPARKER  $\Phi$ 

**SYDNEY T** 61 2 9366 1133

COTTEE PARKER ARCHITECTS PTY LTD ABN 77 010 924 106

COTTEEPARKER.COM.AU

25 SCALE 1:500 @ A3



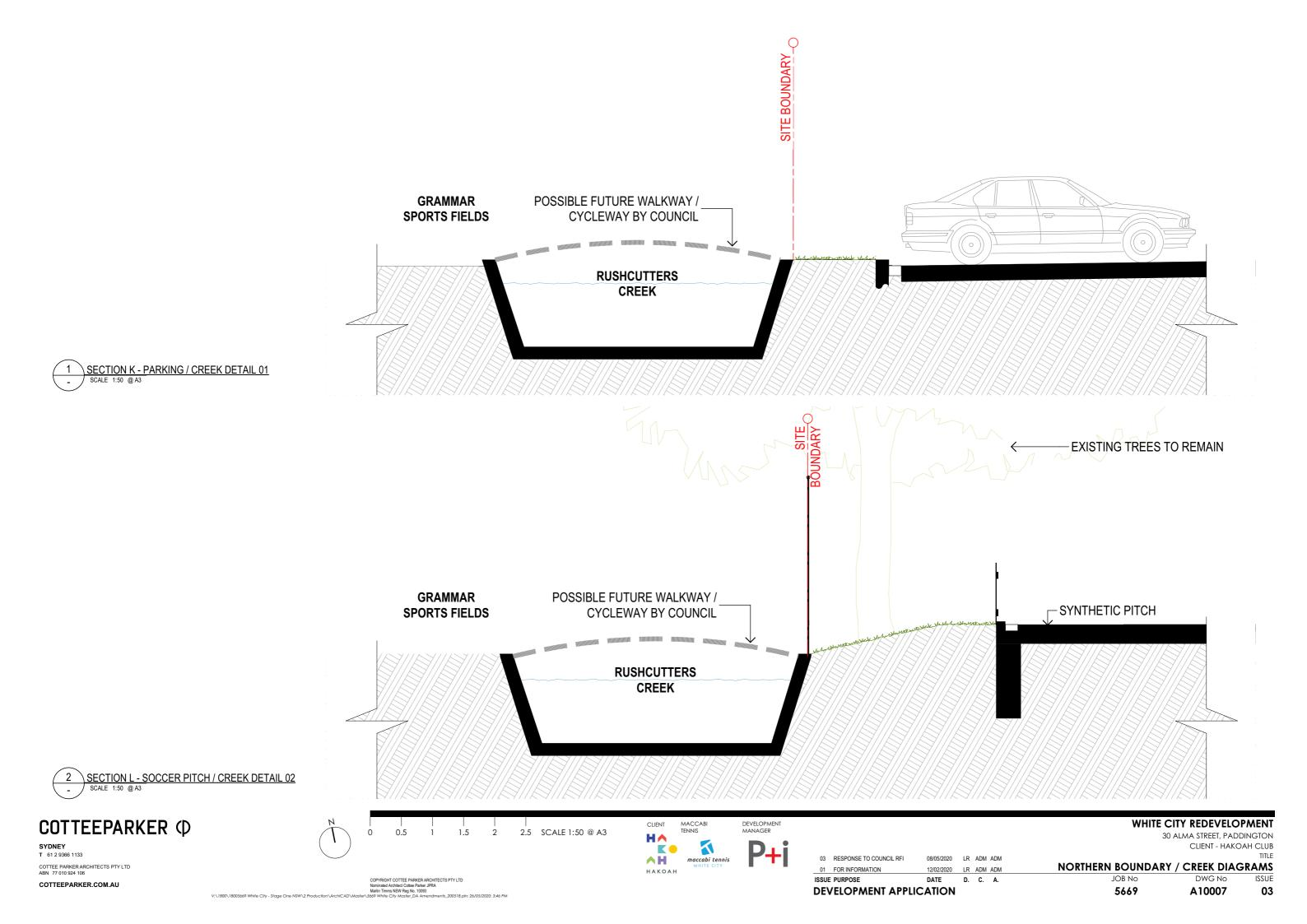


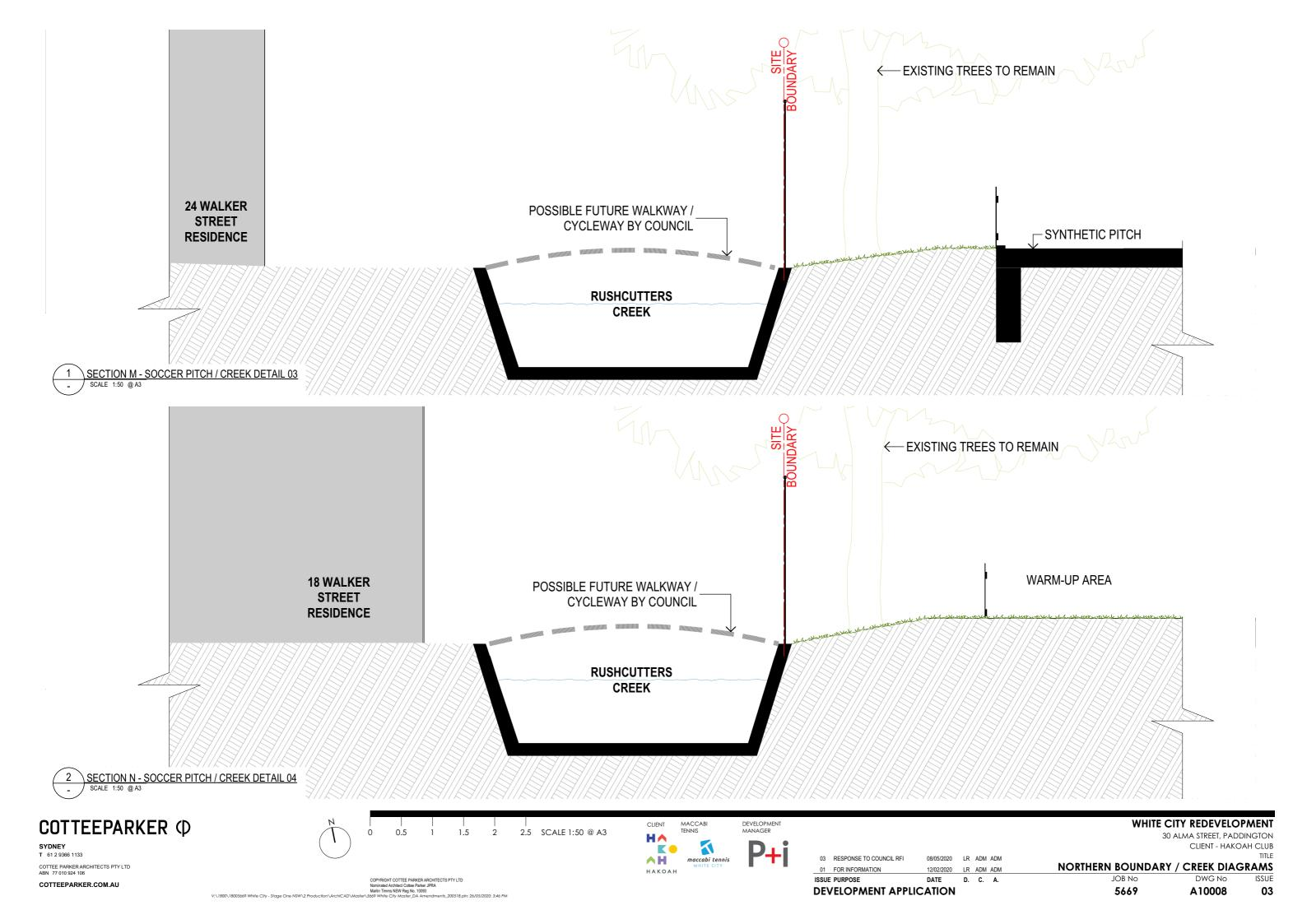
03 RESPONSE TO COUNCIL RFI 08/05/2020 LR ADM ADM 01 FOR INFORMATION ISSUE PURPOSE

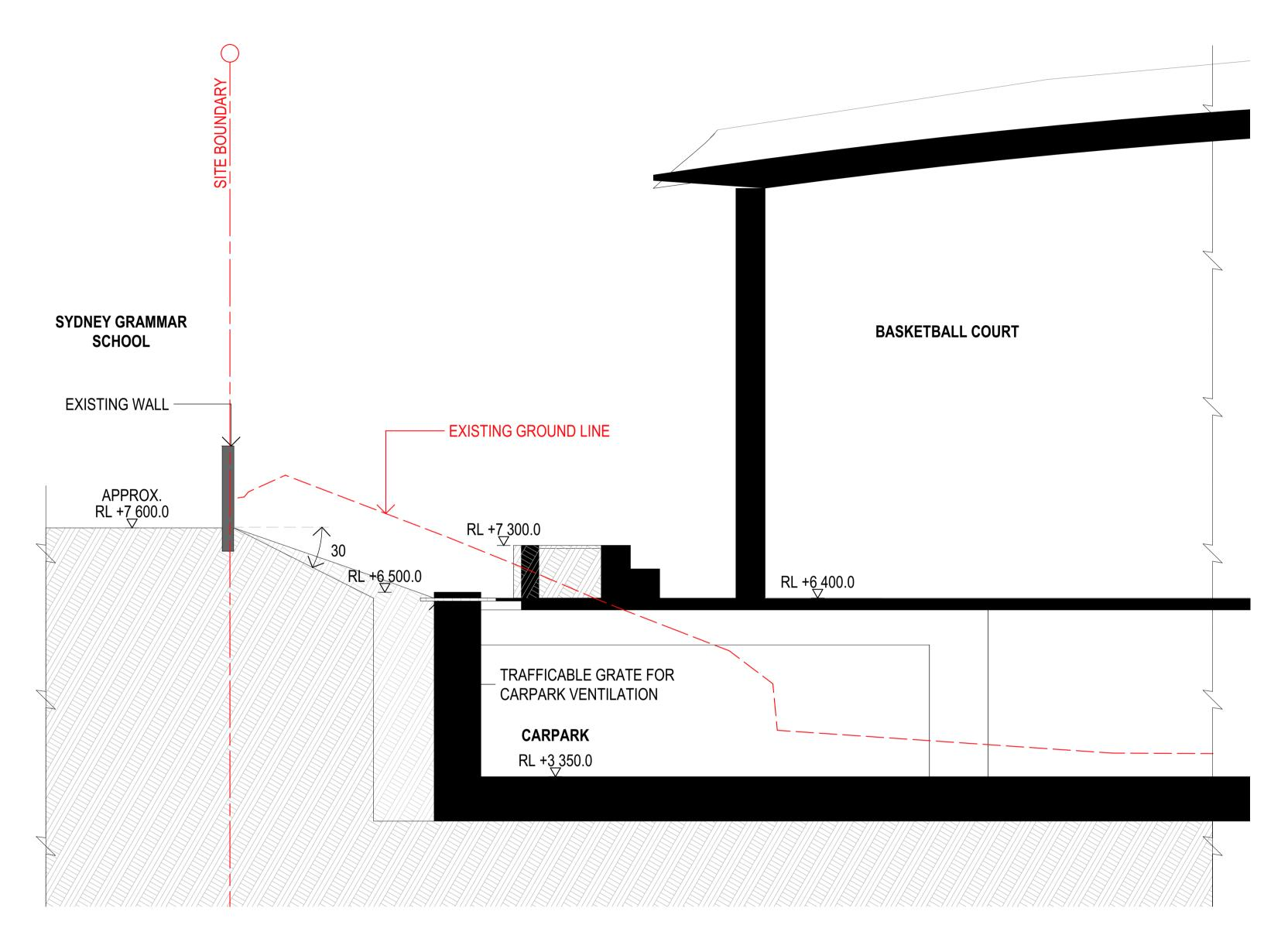
30 ALMA STREET, PADDINGTON CLIENT - HAKOAH CLUB

WHITE CITY REDEVELOPMENT

NORTHERN BOUNDARY / CREEK DIAGRAMS 12/02/2020 LR ADM ADM JOB No DWG No ISSUE DATE D. C. A. **DEVELOPMENT APPLICATION** A10006 5669 03







1 SECTION - PROPOSED AMENDMENT TO WESTERN RETAINING WALL

SCALE 1:50 @ A1
SCALE 1:100 @ A3

# COTTEEPARKER ()

T 61 2 9366 1133

COTTEE PARKER ARCHITECTS PTY LTD ABN 77 010 924 106

COTTEEPARKER.COM.AU



## WHITE CITY REDEVELOPMENT

5669

30 ALMA STREET, PADDINGTON CLIENT - HAKOAH CLUB

A10016

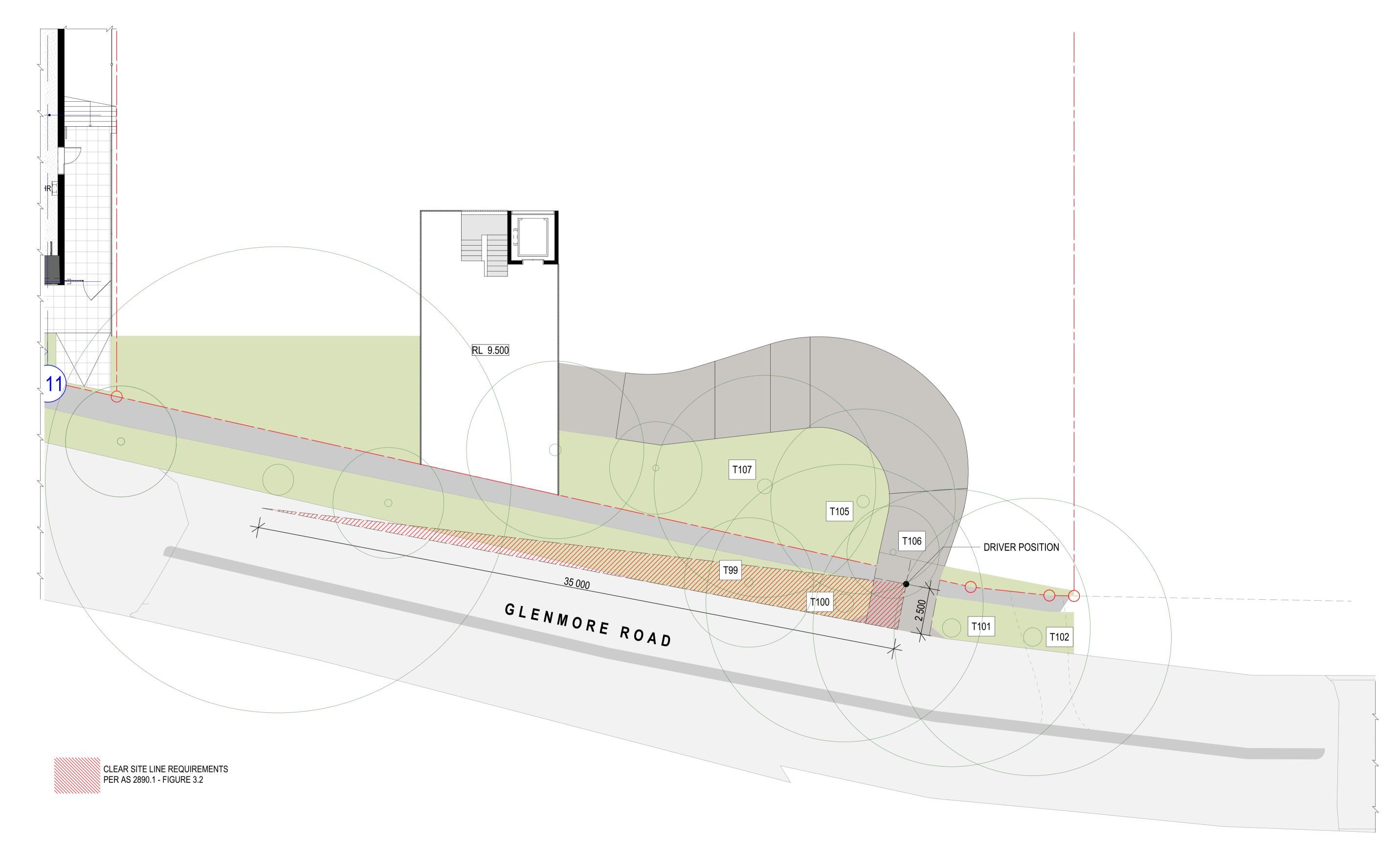
DETAILED SECTION - AMENDED RETAINING WALL

OR RESPONSE TO COUNCIL RFI OB/05/2020 LR ADM ADM

ISSUE PURPOSE DATE D. C. A.

JOB NO DRAWING NO ISSUE

DETAILED DA APPLICATION





DETAILED PLAN - GLENMORE ROAD EXIT

SCALE 1:100 @ A1 SCALE 1:200 @ A3

# COTTEEPARKER ()

SYDNEY
T 61 2 9366 1133

COTTEE PARKER ARCHITECTS PTY LTD ABN 77 010 924 106

COTTEEPARKER.COM.AU



 $V:\ 1800\ 18005669\ White\ City\ -\ Stage\ One\ NSW\ 2\ Production\ ArchiCAD\ Master\ 5669\ White\ City\ Master\ DA\ Amendments\ 200518.pln:\ 26/05/2020:\ 3:46\ PM$ 

## WHITE CITY REDEVELOPMENT

ISSUE 01

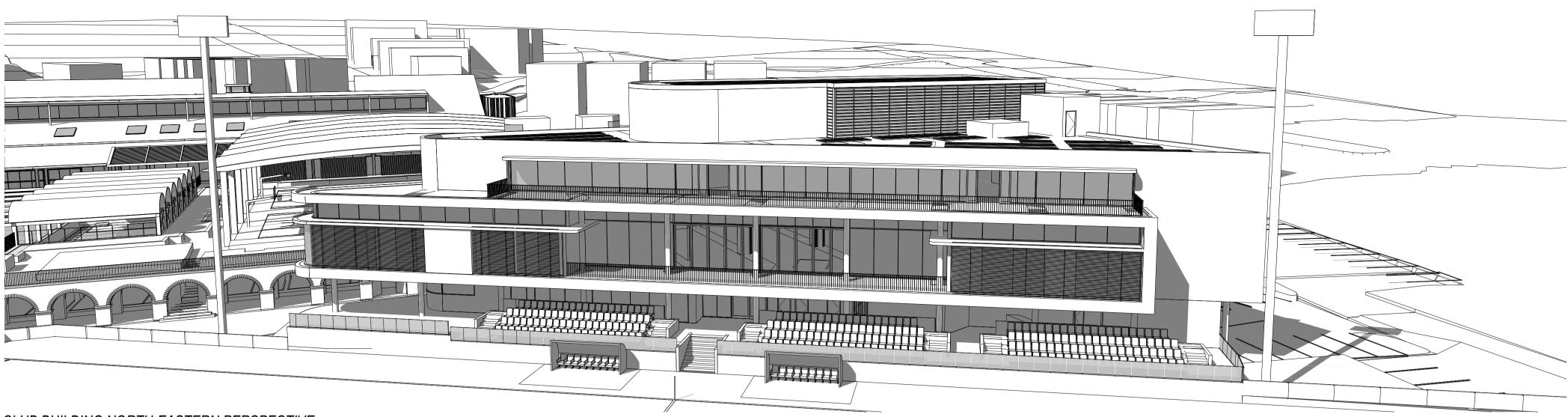
30 ALMA STREET, PADDINGTON

CLIENT - HAKOAH CLUB

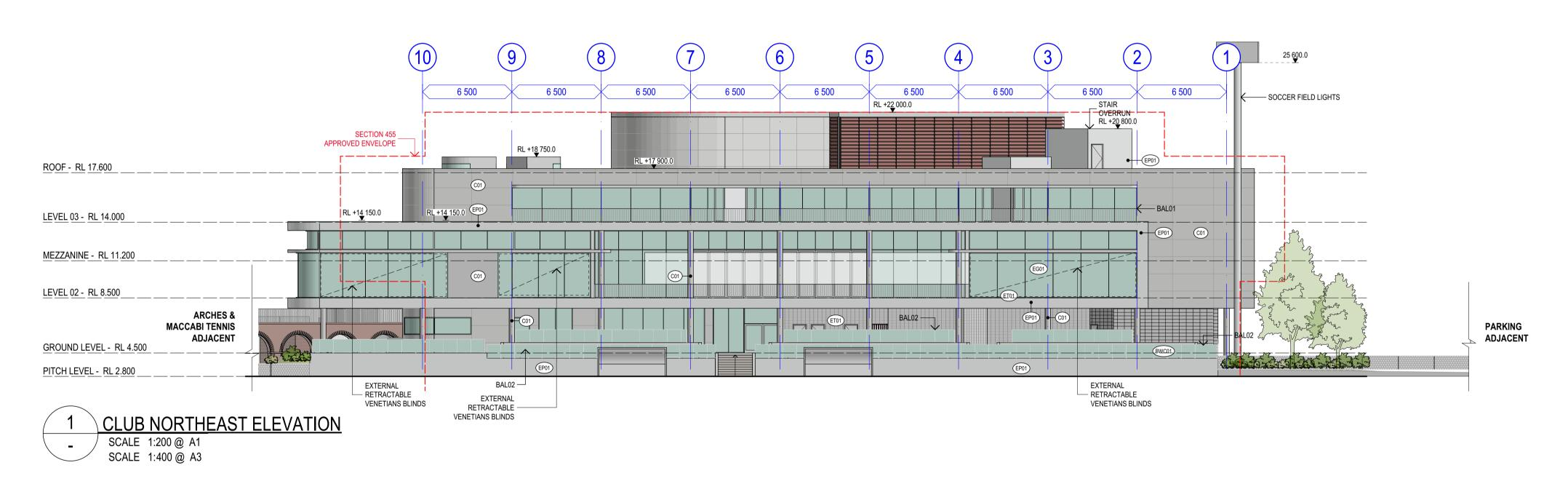
DETAILED PLAN - SITE LINES AT GLENMORE ROAD

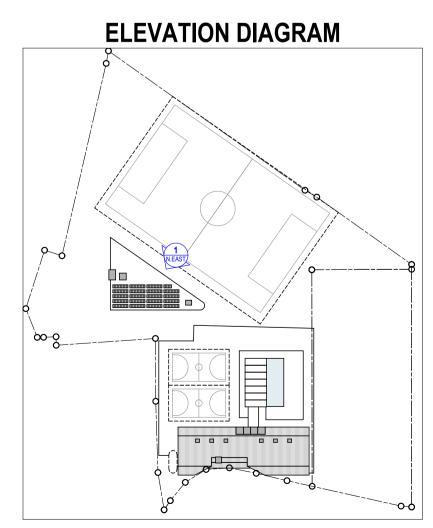
EXIT

O1 RESPONSE TO COUNCIL REI 08/05/2020 LR ADM ADM ISSUE PURPOSE DATE D. C. A. JOB NO DRAWING NO DETAILED DA APPLICATION 5669 A10017



CLUB BUILDING NORTH-EASTERN PERSPECTIVE





#### METAL CLADDING NATURAL ANODIZED ALUMINIUM TO GLAZED FRAMES GLAZING GREEN TINT TRANSLUCENT GLAZING 305 PROFILE WITH STANDING SEAM, COLORBOND MONUMENT U-VALVE: 3.7 SHGC: 0.39 EXTERNAL POWDER-COAT FINISH **EXPOSED BLOCKWORK** (BAL01) PALISADE BALUSTRADE (SS01) STAINLESS STEEL TO MATCH COLORBOND MONUMENT COLOUR STANDARD GREY

EXTERNAL POWDER COAT FINISH SABLE CORE-TEN EXTERNAL WALL TILE WHITE GLAZED TILE

(LVR01) AWNING LOUVRE SYSTEM (LVR02) VERTICAL LOUVRE SYSTEM



# COTTEEPARKER (D) JPRA

SYDNEY **T** 61 2 9366 1133 COTTEE PARKER ARCHITECTS PTY LTD ABN 77 010 924 106 COTTEEPARKER.COM.AU

0 2 4 6 8 10 12 14 16 18 20 SCALE 1: 200 @ A1 SCALE 1: 400 @ A3









## WHITE CITY REDEVELOPMENT

30 ALMA STREET, PADDINGTON CLIENT - HAKOAH CLUB

DRAWING TITLE **CLUB ELEVATIONS** 

01

COPYRIGHT COTTEE PARKER ARCHITECTS PTY LTD

Nominated Architect Cottee Parker JPRA

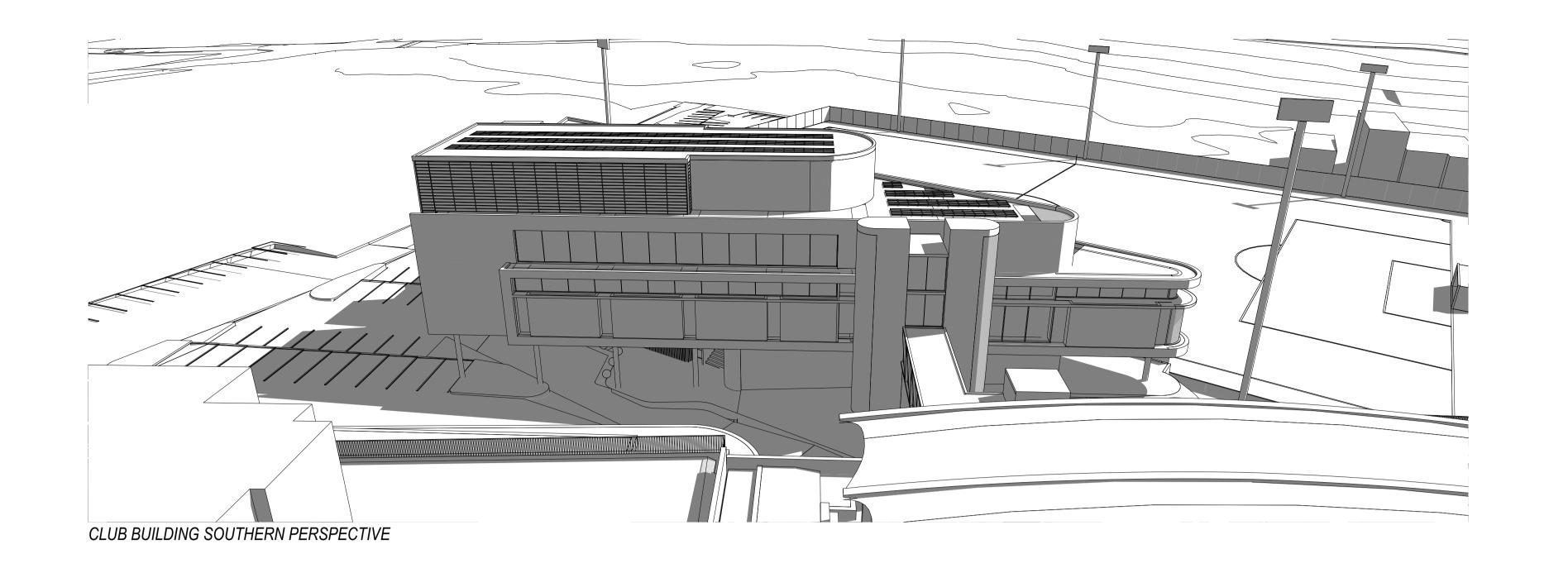
**FINISHES LEGEND:** 

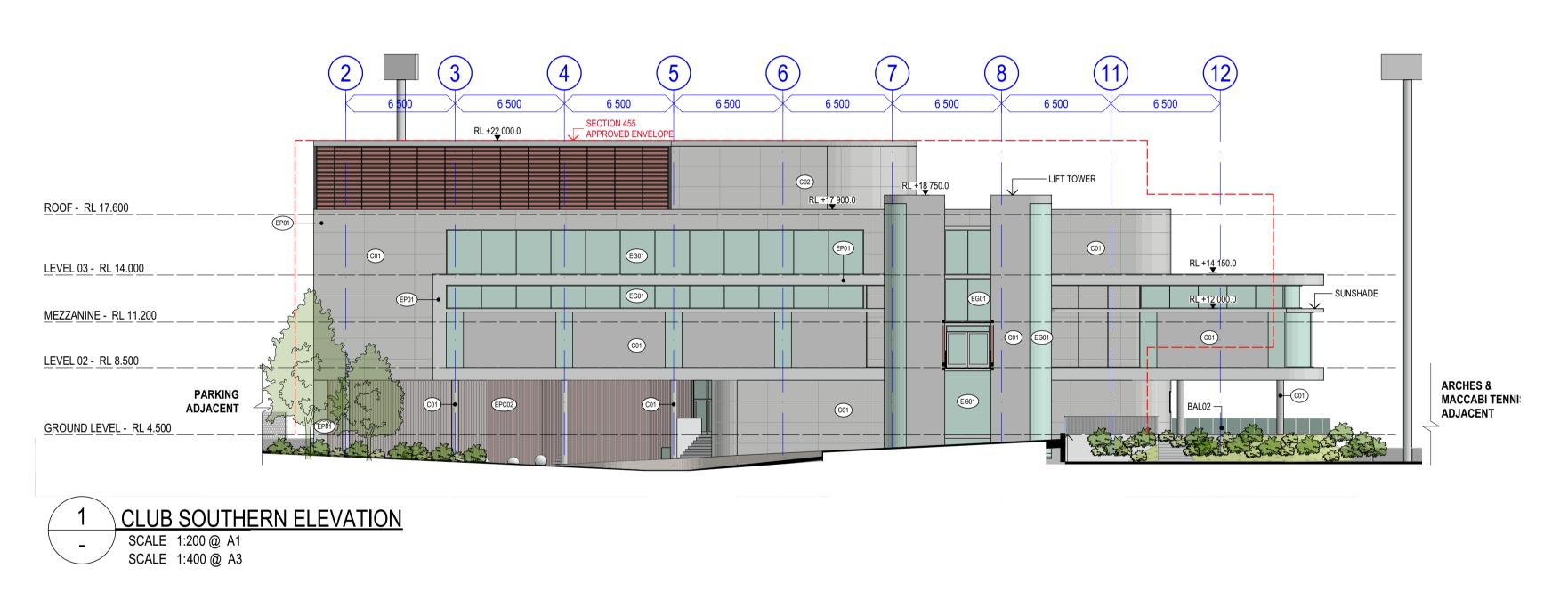
(REFER TO DRAWING 6001 FOR ELEMENTAL FINISHES INFORMATION)

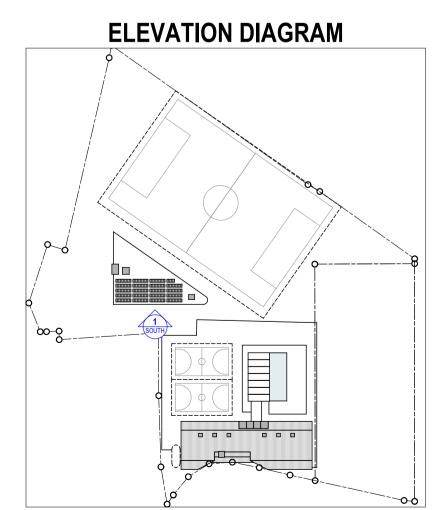
CONCRETE


OFF-FORM CONCRETE

**EXTERNAL PAINT FINISH** DULUX LEXICON HALF ON









## COTTEEPARKER ⊕ JPR∧

SYDNEY
T 61 2 9366 1133

COTTEE PARKER ARCHITECTS PTY LTD
ABN 77 010 924 106

COTTEEPARKER.COM.AU



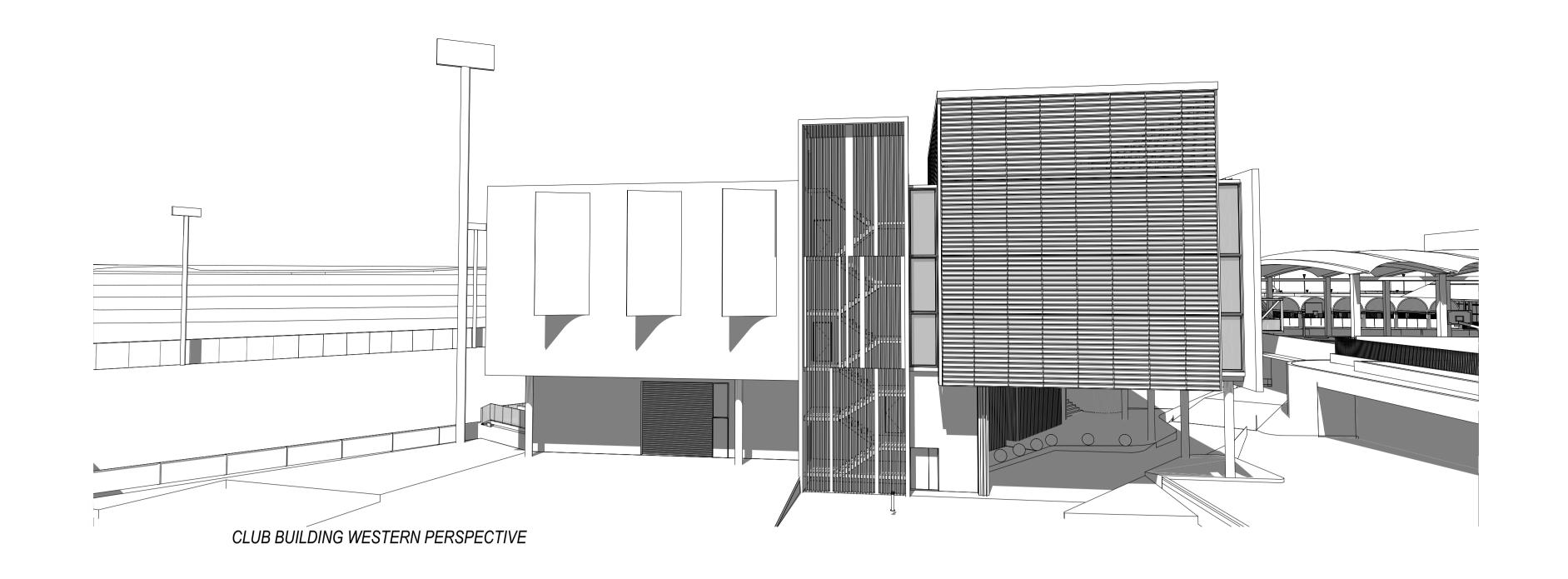


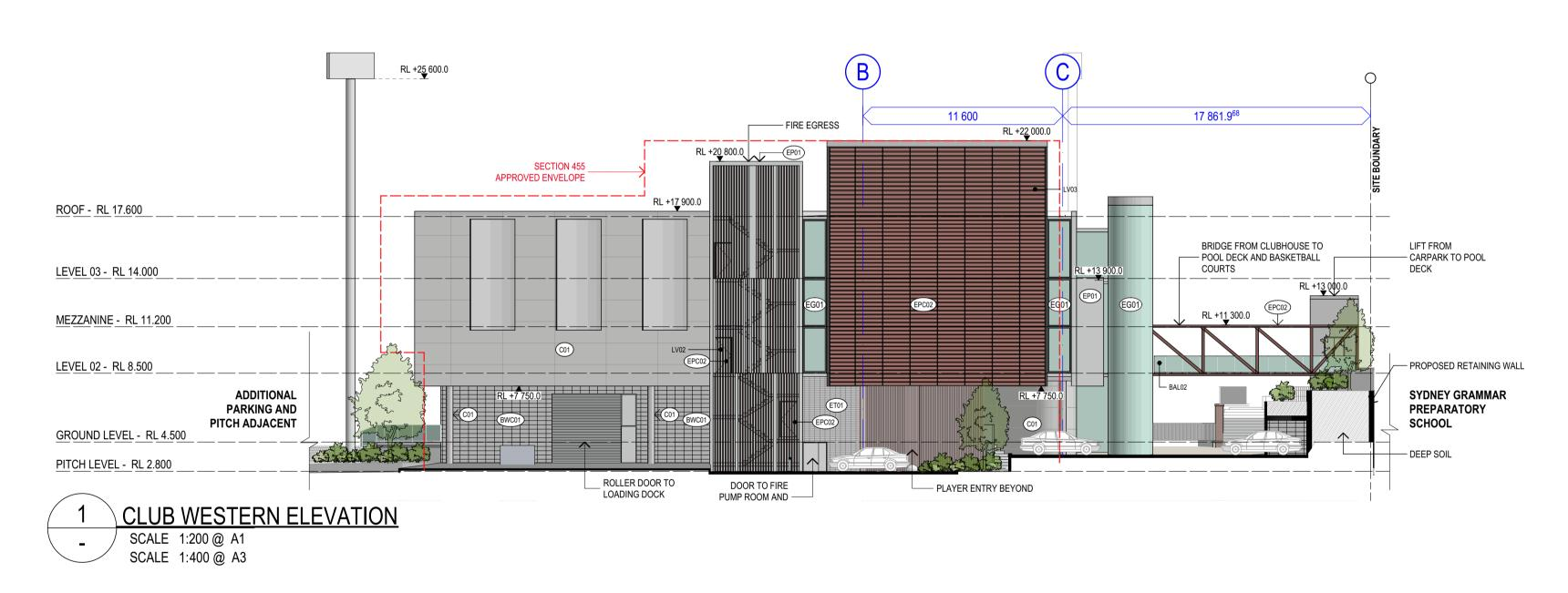


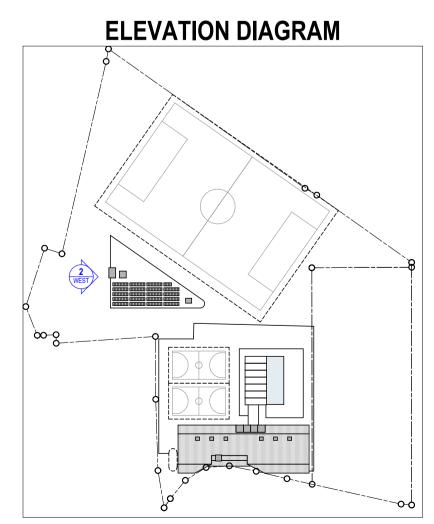


## WHITE CITY REDEVELOPMENT


30 ALMA STREET, PADDINGTON CLIENT - HAKOAH CLUB







#### FINISHES LEGEND: (REFER TO DRAWING 6001 FOR ELEMENTAL FINISHES INFORMATION)



## COTTEEPARKER (D) JPRA

SYDNEY
T 61 2 9366 1133

COTTEE PARKER ARCHITECTS PTY LTD
ABN 77 010 924 106

COTTEEPARKER.COM.AU







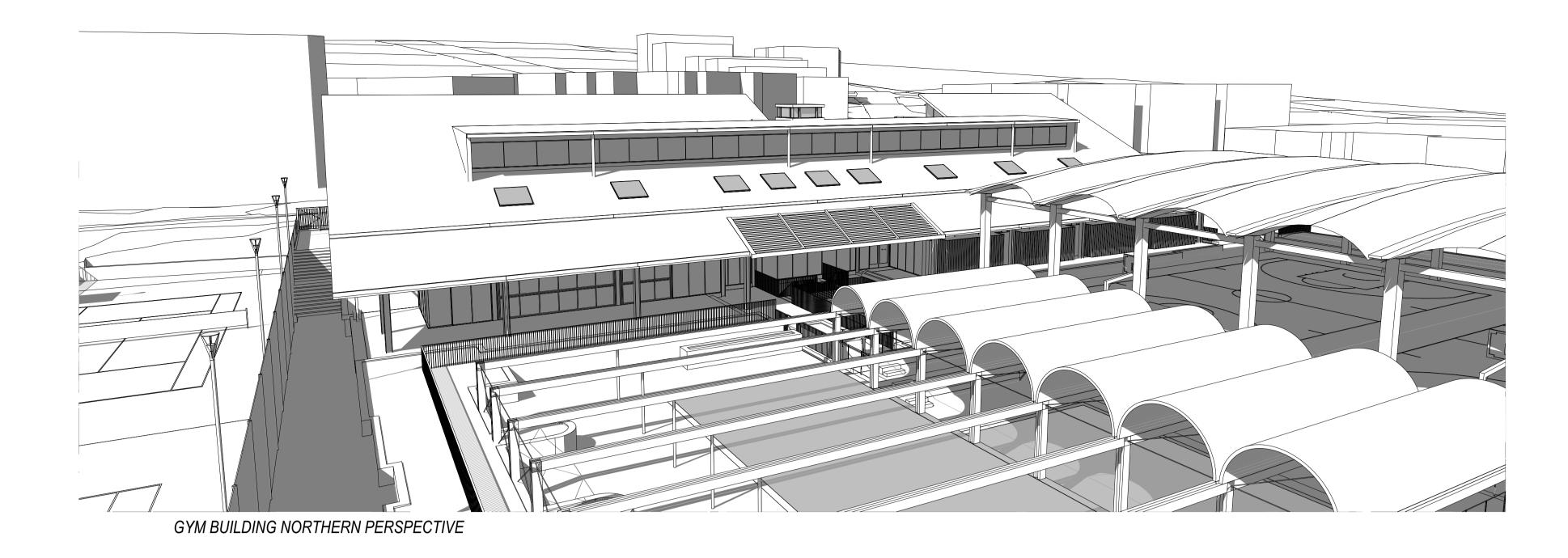
**DETAILED DA APPLICATION** 

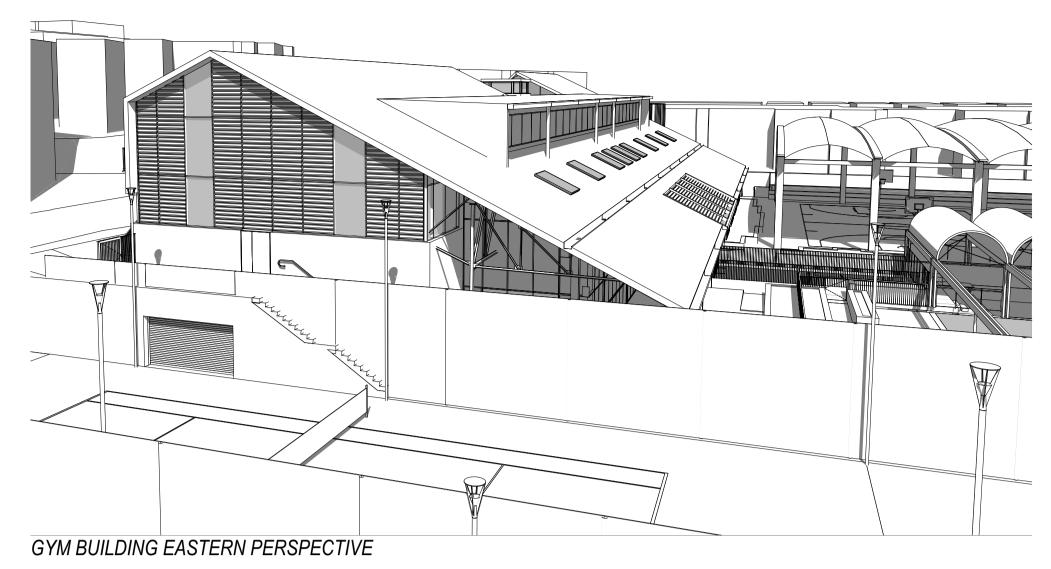


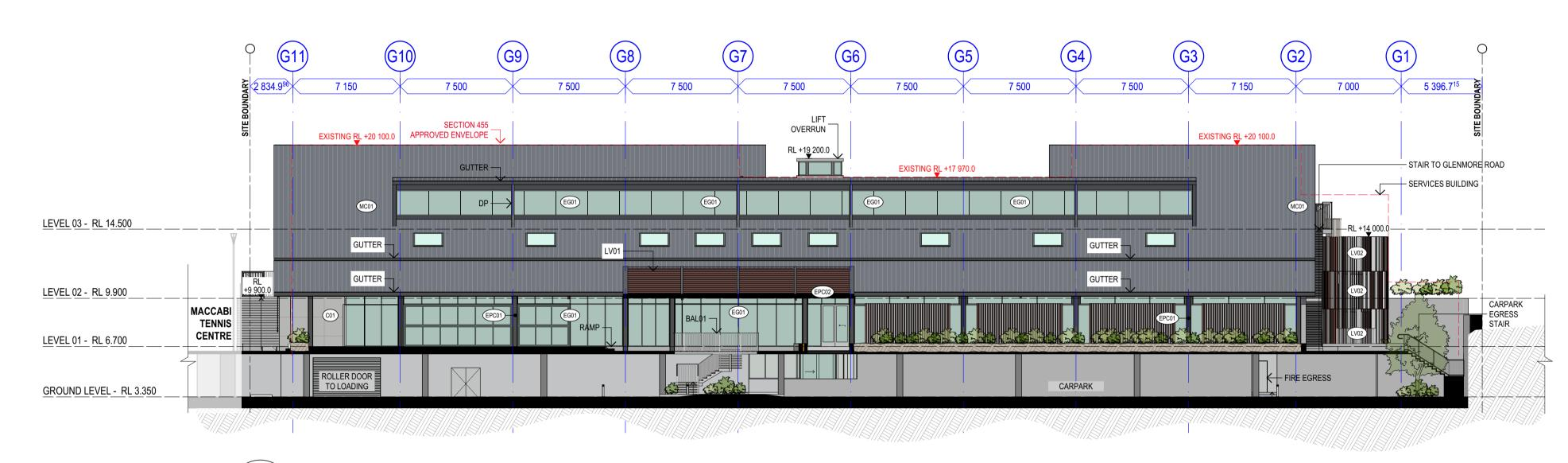
30 ALMA STREET, PADDINGTON CLIENT - HAKOAH CLUB

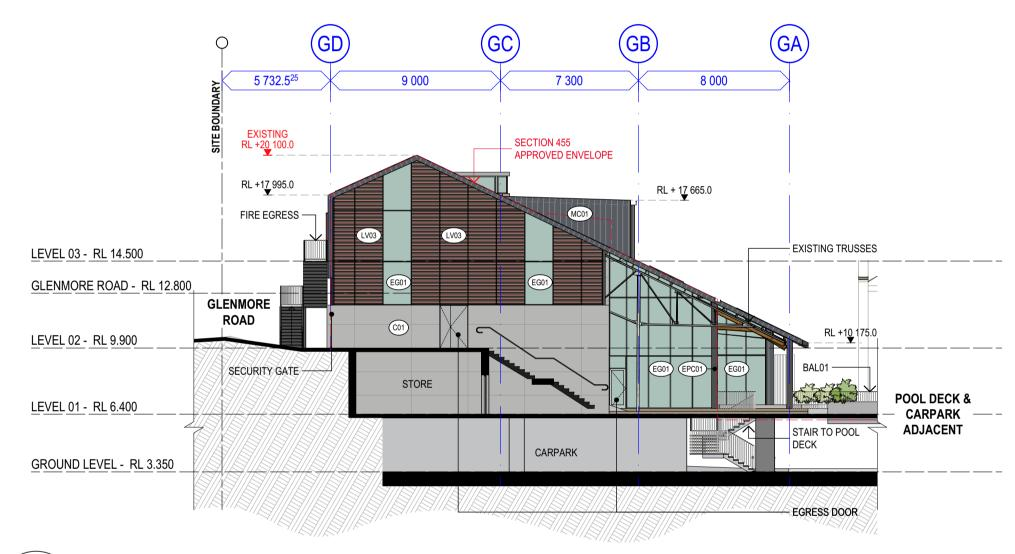
COPYRIGHT COTTEE PARKER ARCHITECTS PTY LTD

Nominated Architect Cottee Parker JPRA



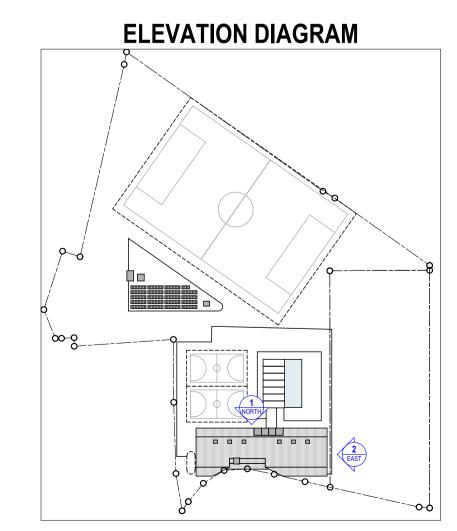







GYM NORTHERN ELEVATION SCALE 1:200 @ A1 SCALE 1:400 @ A3

GYM EASTERN ELEVATION SCALE 1:200 @ A1 SCALE 1:400 @ A3











EXTERNAL POWDER-COAT FINISH

EXTERNAL POWDER COAT FINISH SABLE CORE-TEN

**EXTERNAL WALL TILE** 

WHITE GLAZED TILE

TO MATCH COLORBOND MONUMENT COLOUR



(SS01) STAINLESS STEEL

(LVR01) AWNING LOUVRE SYSTEM

(LVR02) VERTICAL LOUVRE SYSTEM

















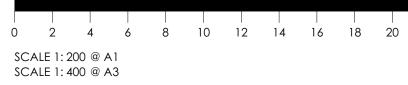






## COTTEEPARKER (D) JPRA

SYDNEY **T** 61 2 9366 1133 COTTEE PARKER ARCHITECTS PTY LTD ABN 77 010 924 106 COTTEEPARKER.COM.AU



HAKOAH









30 ALMA STREET, PADDINGTON CLIENT - HAKOAH CLUB

> DRAWING TITLE **GYM ELEVATIONS**

> > 01

**DETAILED DA APPLICATION** 

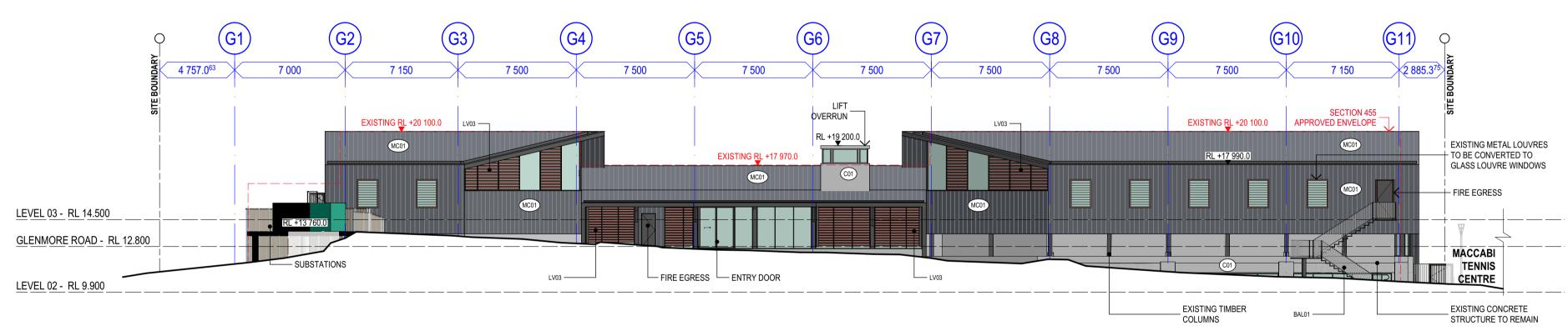
BIM Server: CPACLDBIM04 - BIM Server 21/1800/5669 White City Master: 4/12/2019: 9:54 AM

COPYRIGHT COTTEE PARKER ARCHITECTS PTY LTD


Nominated Architect Cottee Parker JPRA



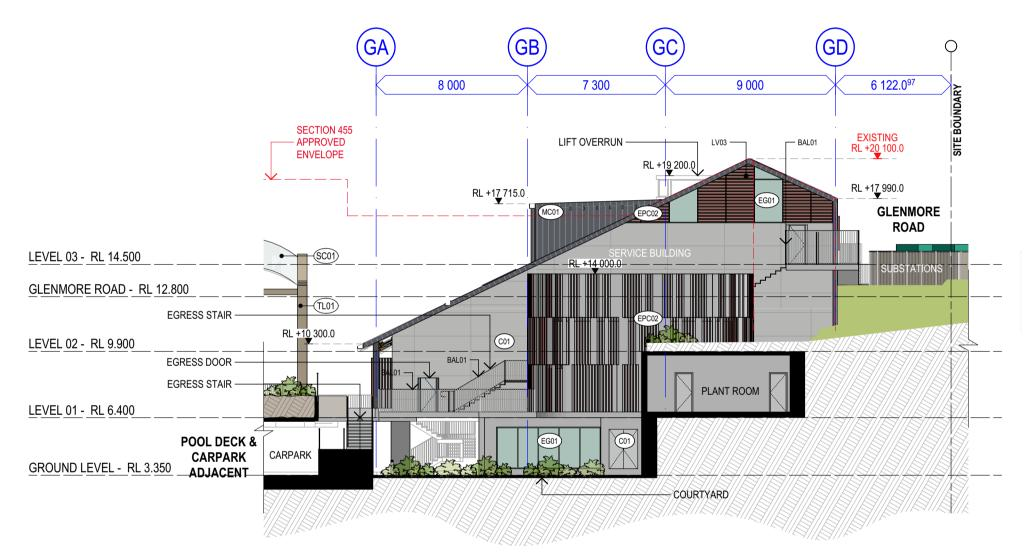
GYM BUILDING SOUTHERN PERSPECTIVE



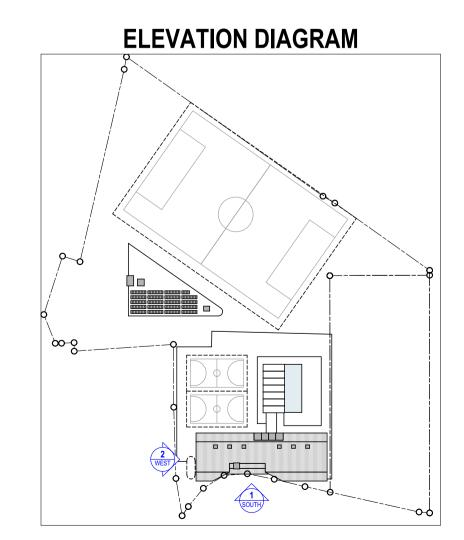
GYM SOUTHERN ELEVATION SCALE 1:200 @ A1 SCALE 1:400 @ A3



GYM BUILDING WESTERN PERSPECTIVE











NATURAL ANODIZED ALUMINIUM

**EXTERNAL PAINT FINISH** DULUX LEXICON HALF ON


CEMENT RENDER

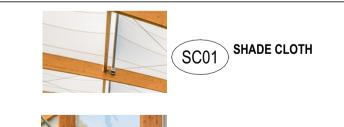














(SS01) STAINLESS STEEL








(LVR01) AWNING LOUVRE SYSTEM

(LVR02) VERTICAL LOUVRE SYSTEM




BAL02 GLASS BALUSTRADE



VB01 EXTERNAL VENETIANS BLIND

# COTTEEPARKER (D) JPRA

SYDNEY **T** 61 2 9366 1133 COTTEE PARKER ARCHITECTS PTY LTD ABN 77 010 924 106 COTTEEPARKER.COM.AU



COPYRIGHT COTTEE PARKER ARCHITECTS PTY LTD

Nominated Architect Cottee Parker JPRA

CLIENT AH HAKOAH





EXTERNAL POWDER COAT FINISH SABLE CORE-TEN

**EXTERNAL WALL TILE** 

WHITE GLAZED TILE





## WHITE CITY REDEVELOPMENT

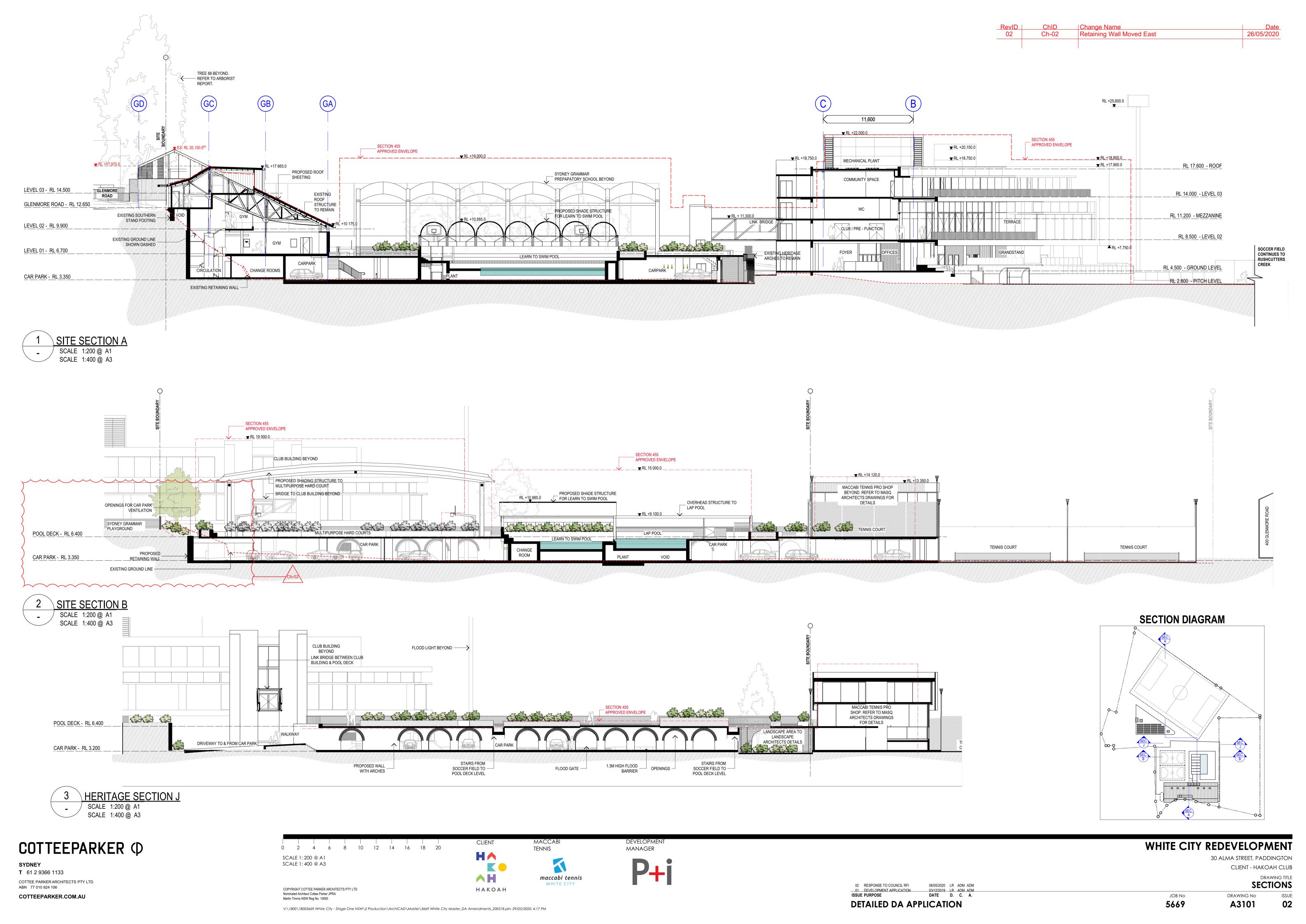
5669

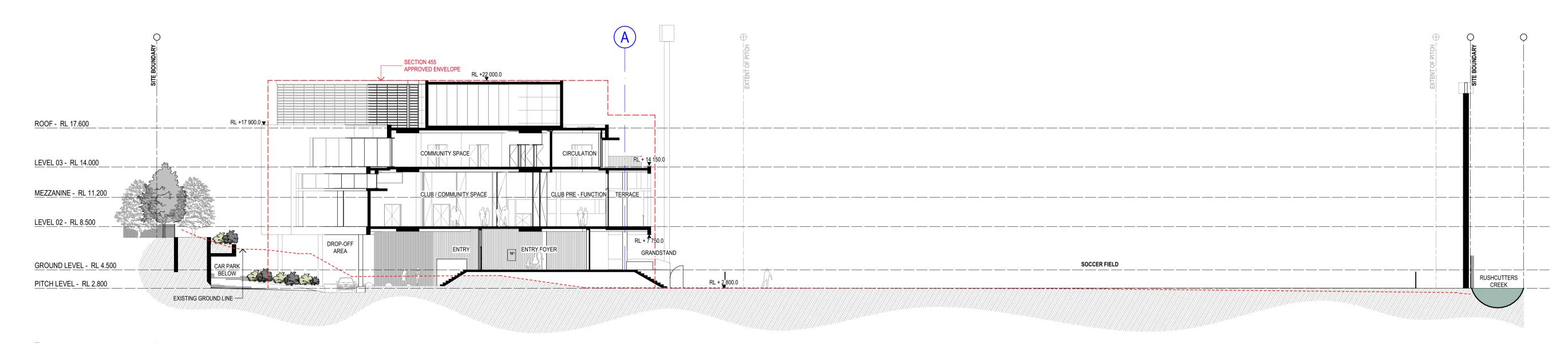
30 ALMA STREET, PADDINGTON CLIENT - HAKOAH CLUB

DRAWING TITLE **GYM ELEVATIONS** 

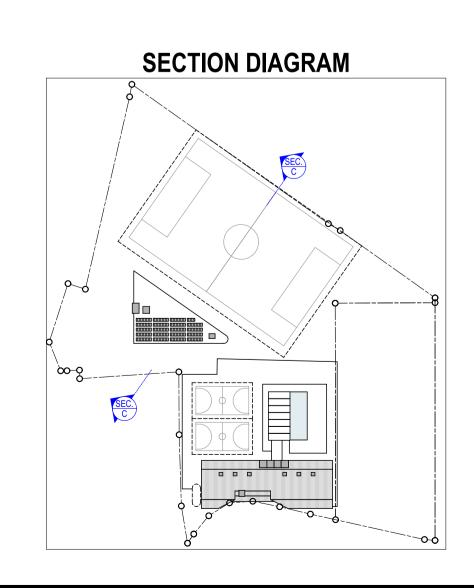
01

A3005









5669

CLIENT

H A

H A K O A H





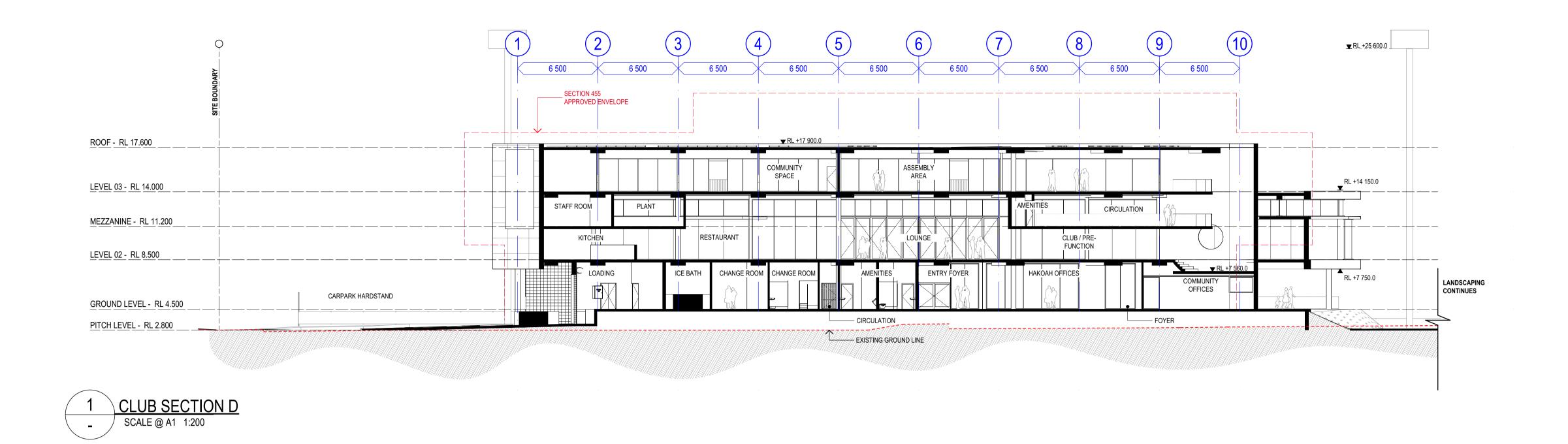


\_\_\_01\_\_\_DEVELOPMENT APPLICATION\_\_\_\_\_\_ISSUE\_PURPOSE

DETAILED DA APPLICATION

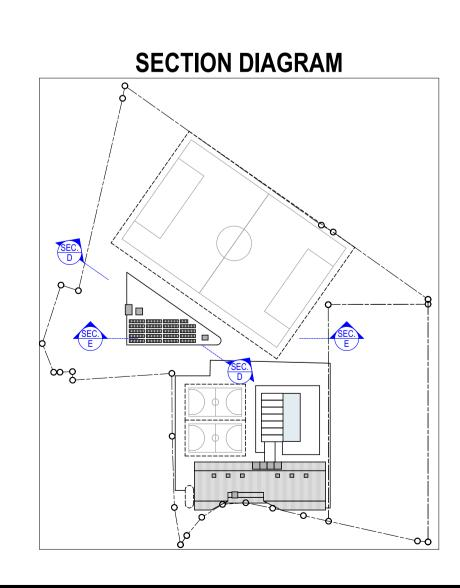
WHITE CITY REDEVELOPMENT

A3102

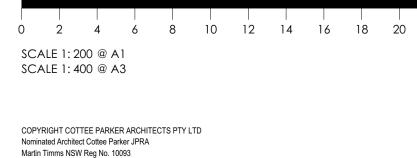


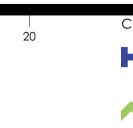






SYDNEY **T** 61 2 9366 1133 COTTEE PARKER ARCHITECTS PTY LTD ABN 77 010 924 106 COTTEEPARKER.COM.AU





HAKOAH







WHITE CITY REDEVELOPMENT

30 ALMA STREET, PADDINGTON CLIENT - HAKOAH CLUB DRAWING TITLE SECTIONS

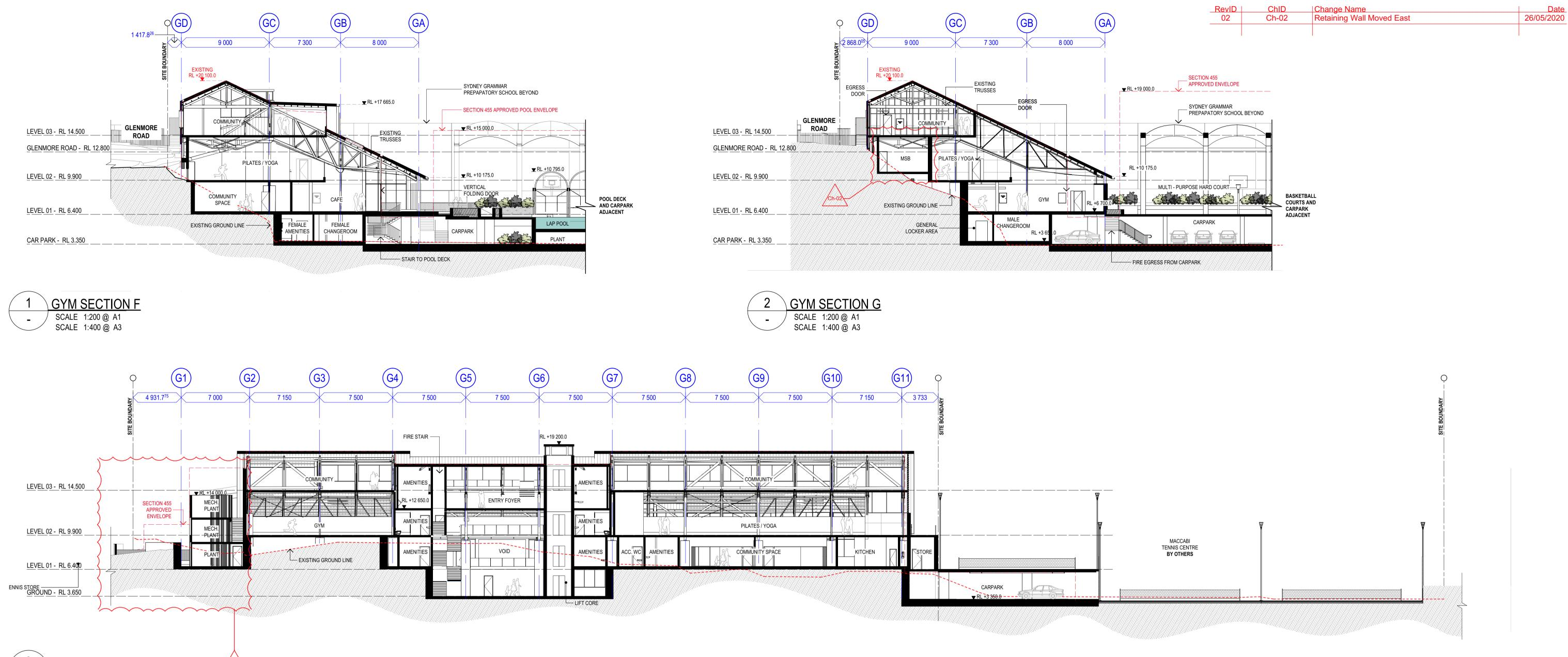
DRAWING No

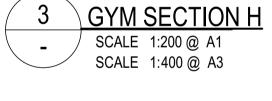
A3103

ISSUE

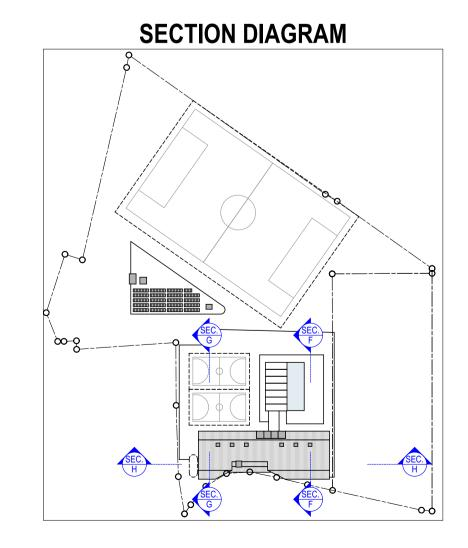
01

01 DEVELOPMENT APPLICATION **DETAILED DA APPLICATION** 





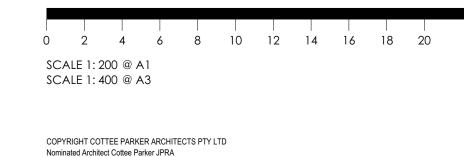




5669

# COTTEEPARKER ()

SYDNEY
T 61 2 9366 1133
COTTEE PARKER ARCHITECTS PTY LTD
ABN 77 010 924 106
COTTEEPARKER.COM.AU







WHITE CITY REDEVELOPMENT

30 ALMA STREET, PADDINGTON CLIENT - HAKOAH CLUB

DRAWING No

A3104

ISSUE

02

B/05/2020 LR ADM ADM
SECTIONS

02 RESPONSE TO COUNCIL RFI
01 DEVELOPMENT APPLICATION

**DETAILED DA APPLICATION** 

M/\SQ



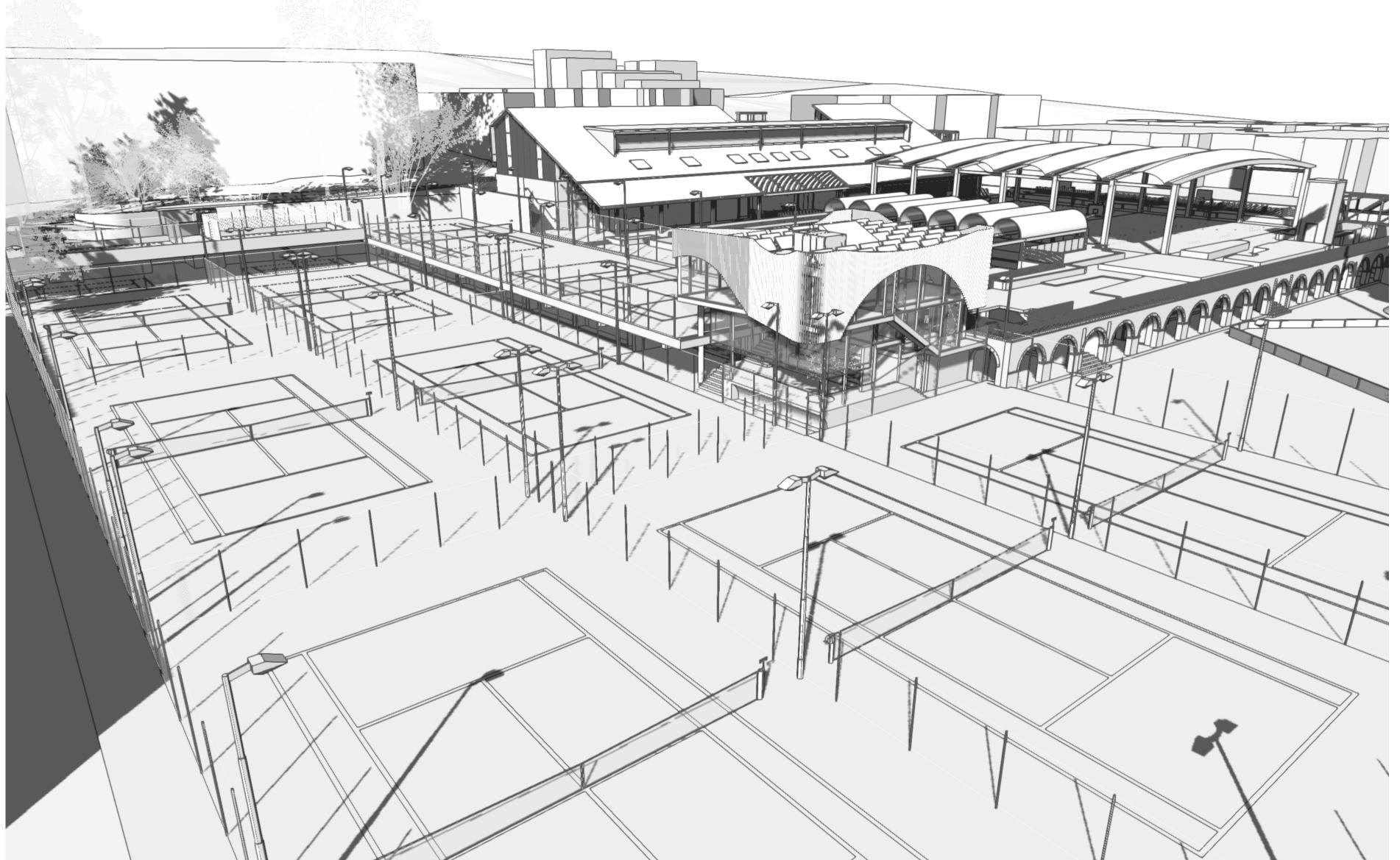




HAKOAH







MACCABI TENNIS CLUB TENNIS PRO-SHOP

© 2019 MASQ Architecture

#### **DETAILED DA APPLICATION**

THIS DOCUMENT IS TO BE READ IN CONJUNCTION WITH "WHITE CITY REDEVELOPMENT - 30 ALMA STREET, PADDINGTON, AUSTRALIA - DETAILED DA APPLICATION" DOCUMENTED BY COTTEEPARKER ARCHITECTS PTY LTD.

A0.00 DETAILED D.A.

NOTE DO NOT SCALE FROM DRAWING. USE FIGURED DIMENSIONS ONLY.
CHECK ALL DIMENSIONS ON SITE BEFORE ANY MANUFACTURE OR CONSTRUCTION

MACCABI TENNIS CLUB

ADDRESS

**30 ALMA STREET** PADDINGTON NSW 2021

MACCABI TENNIS CLUB



#### QUINTON MARGALIT SMUSKOWITZ ARCHITECTS PTY LTD

313/77 Dunning Avenue, Rosebery NSW 2018 nominated architect Ted Quinton - reg no 6880 T: 02 9662 3500 W: www.masqarchitecture.com E: office@masqarchitecture.com

#### **DRAWING LIST**

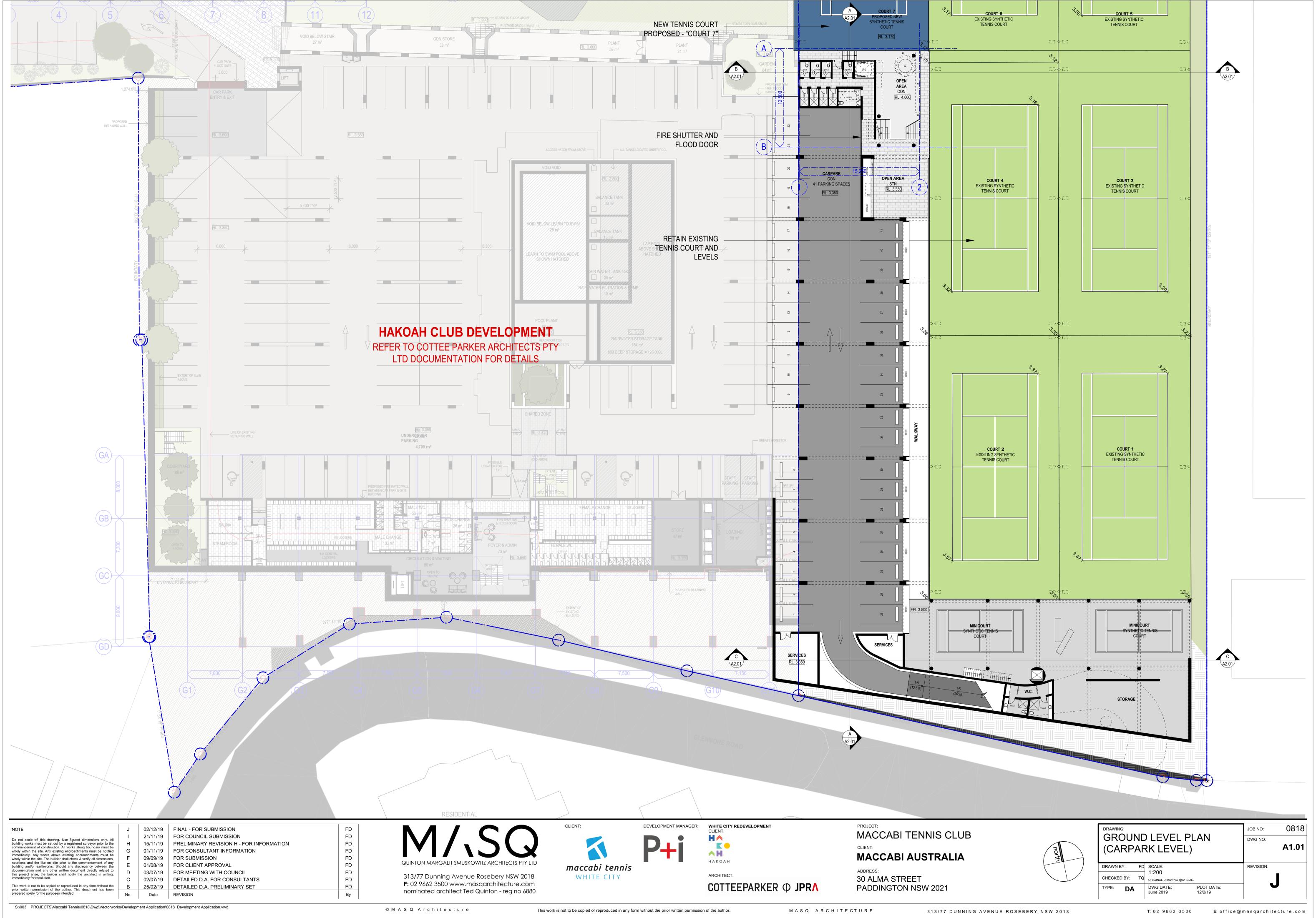
A0.00	COVER SHEET (THIS SHEET
A0.01	SITE PLAN
A1.01 A1.02 A1.03 A1.04	GROUND LEVEL PLAN LEVEL 01 PLAN LEVEL 02 PLAN ROOF PLAN
A2.01	SECTIONS
A3.01 A3.02	ELEVATIONS 1, 2 & 3 ELEVATIONS 4 & 5
A4.01 A4.02	SUN STUDIES GFA CALCULATION
A5.01 A5.02	PHOTOMONTAGE PHOTOMONTAGE

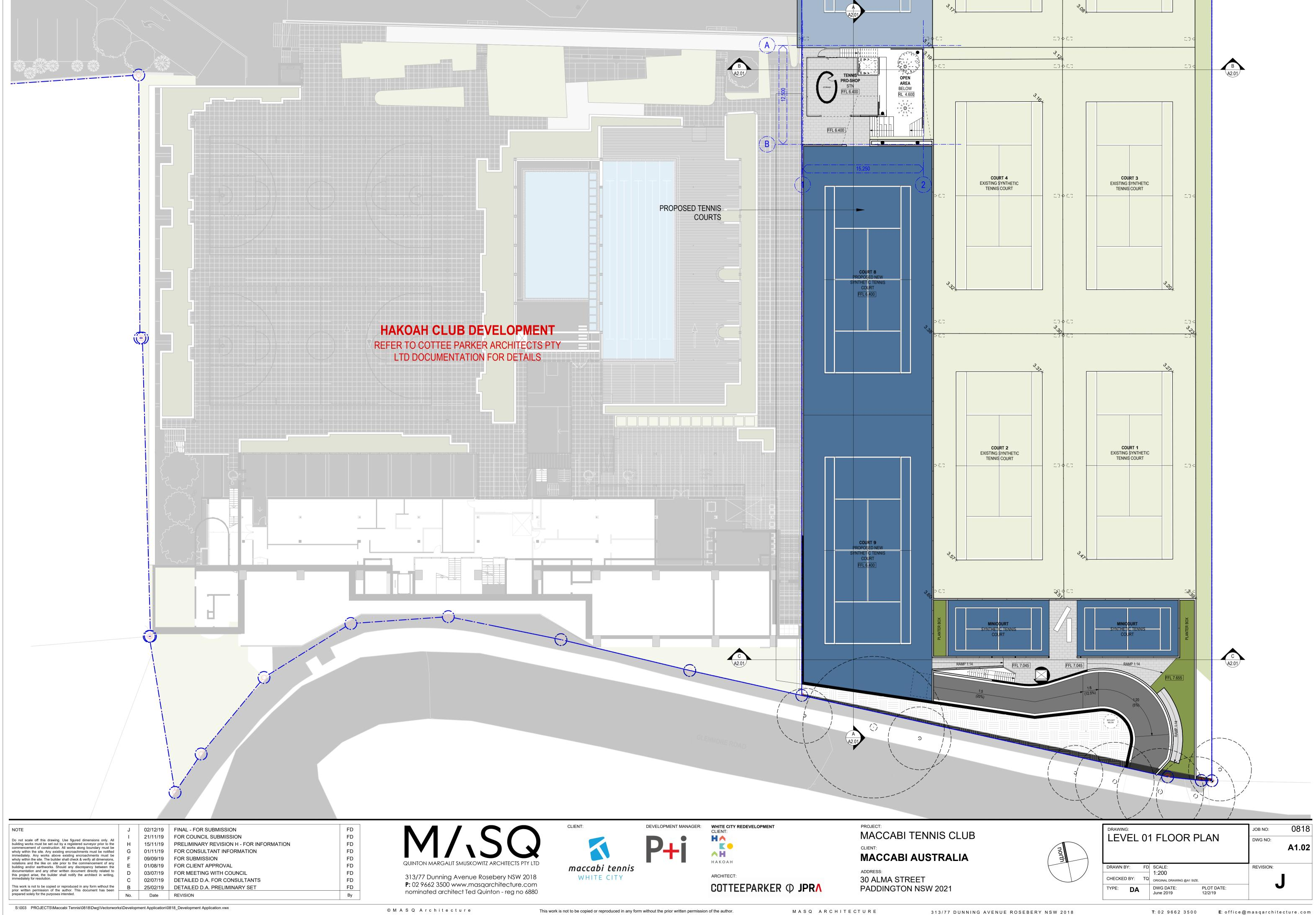
HIGH LEVEL WINDOW

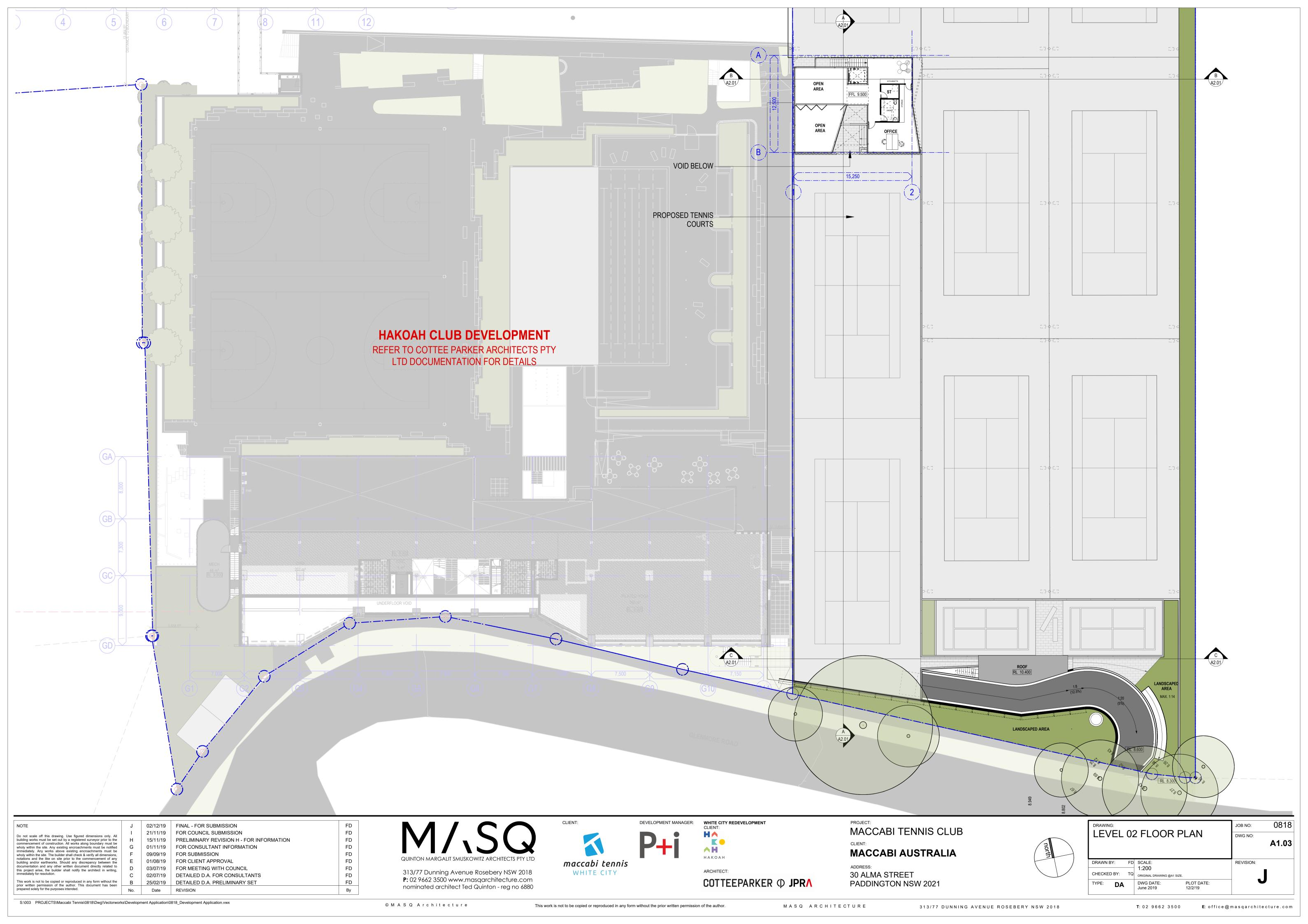
#### **LEGEND**

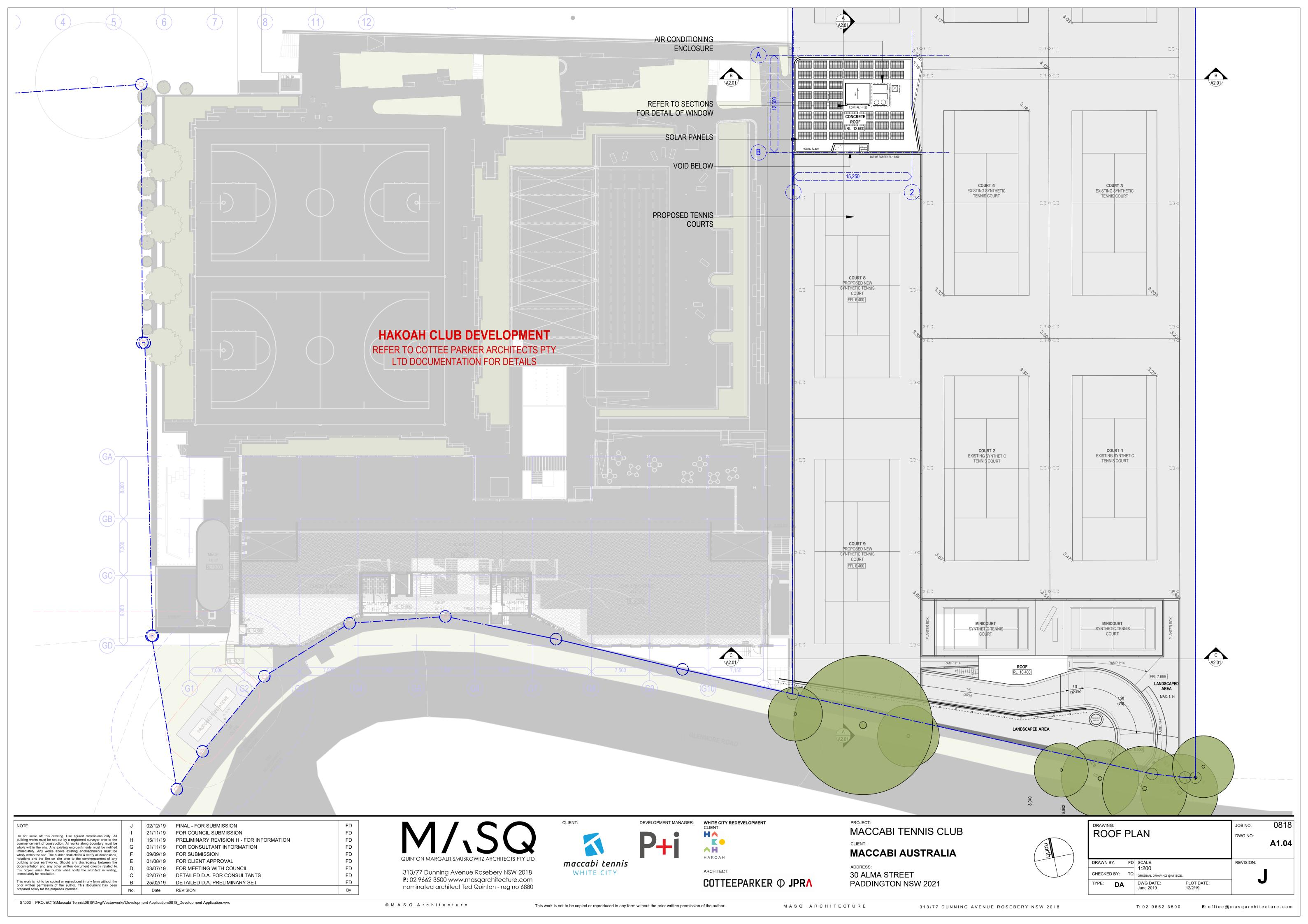
AL	ALUMINIUM LOUVRES	K	KITCHEN
AS	ALUMINIUM SCREEN	LD	LAUNDRY
BA	BATHROOM	L/D	LIVING / DINING
B1	BEDROOM 1	mb	MAILBOX
B2	BEDROOM 2	MB	MASTER BEDROOM
COR	CORRIDOR	MED	MEDIA
CR	CEMENT RENDER	OFC	OFF FORM CONCRETE
EN	ENSUITE	Р	PANTRY
F	REFRIGERATOR	QB	QUEEN BED
FB	FACE BRICKWORK	R	ROBE
FC	FEATURE CLADDING	RL	RELATIVE LEVEL
FCL	FINISH CEILING LEVEL	SG	SIDE GATE
FFL	FINISH FLOOR LEVEL	ST	STORAGE
FL	FLOOR LEVEL	TF	TIMBER FENCE
FPL	FINISH PAVED LEVEL	TP	TIMBER PANELLING
FS	FIRE STAIR	ZC	ZINC CLADDING

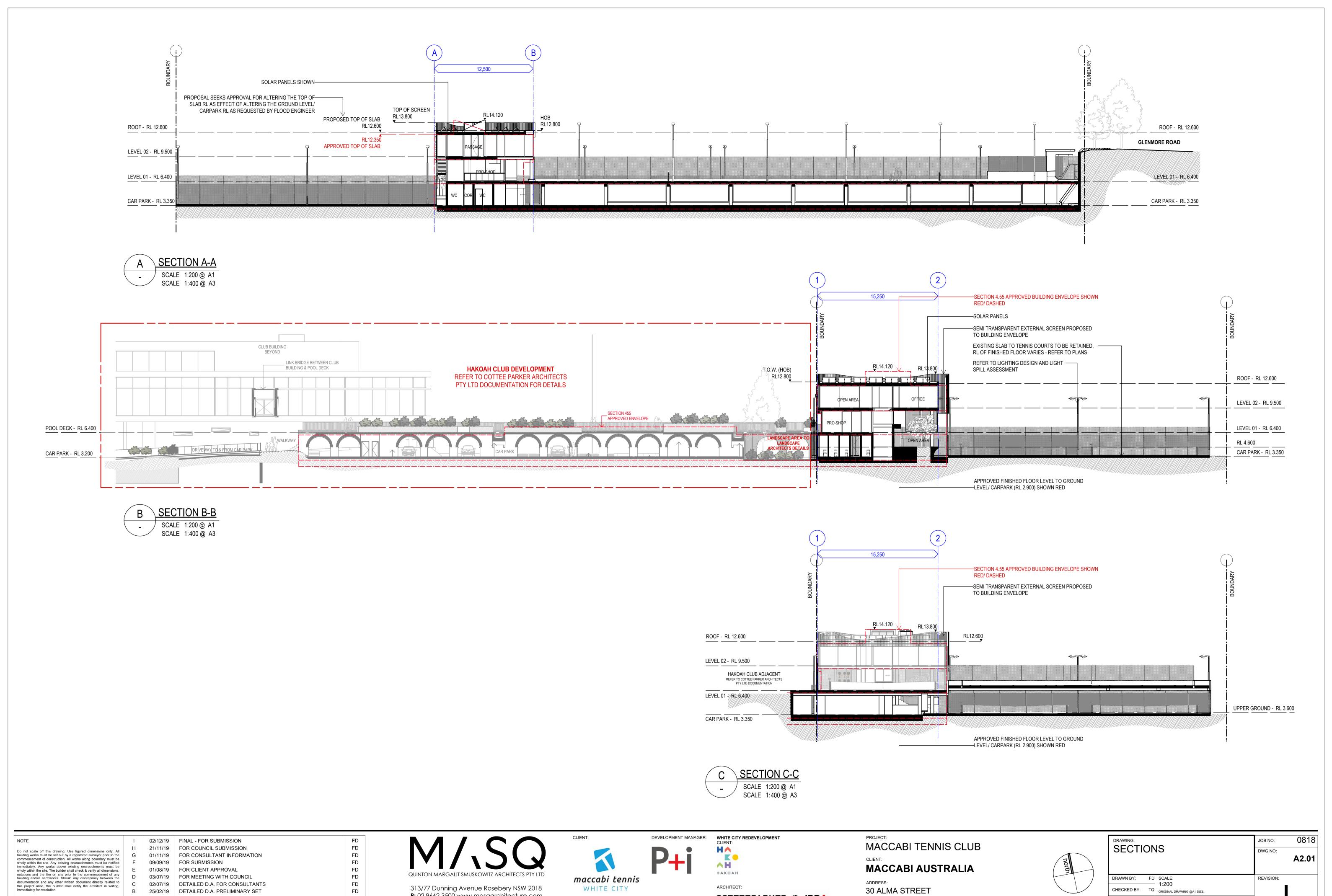












This work is not to be copied or reproduced in any form without the prior written permission of the author. This document has been prepared solely for the purposes intended.

25/02/19 DETAILED D.A. PRELIMINARY SET

A 19/06/18 D.A. FOR CLIENT INFORMATION

Date

Ву

P: 02 9662 3500 www.masqarchitecture.com

nominated architect Ted Quinton - reg no 6880

PADDINGTON NSW 2021

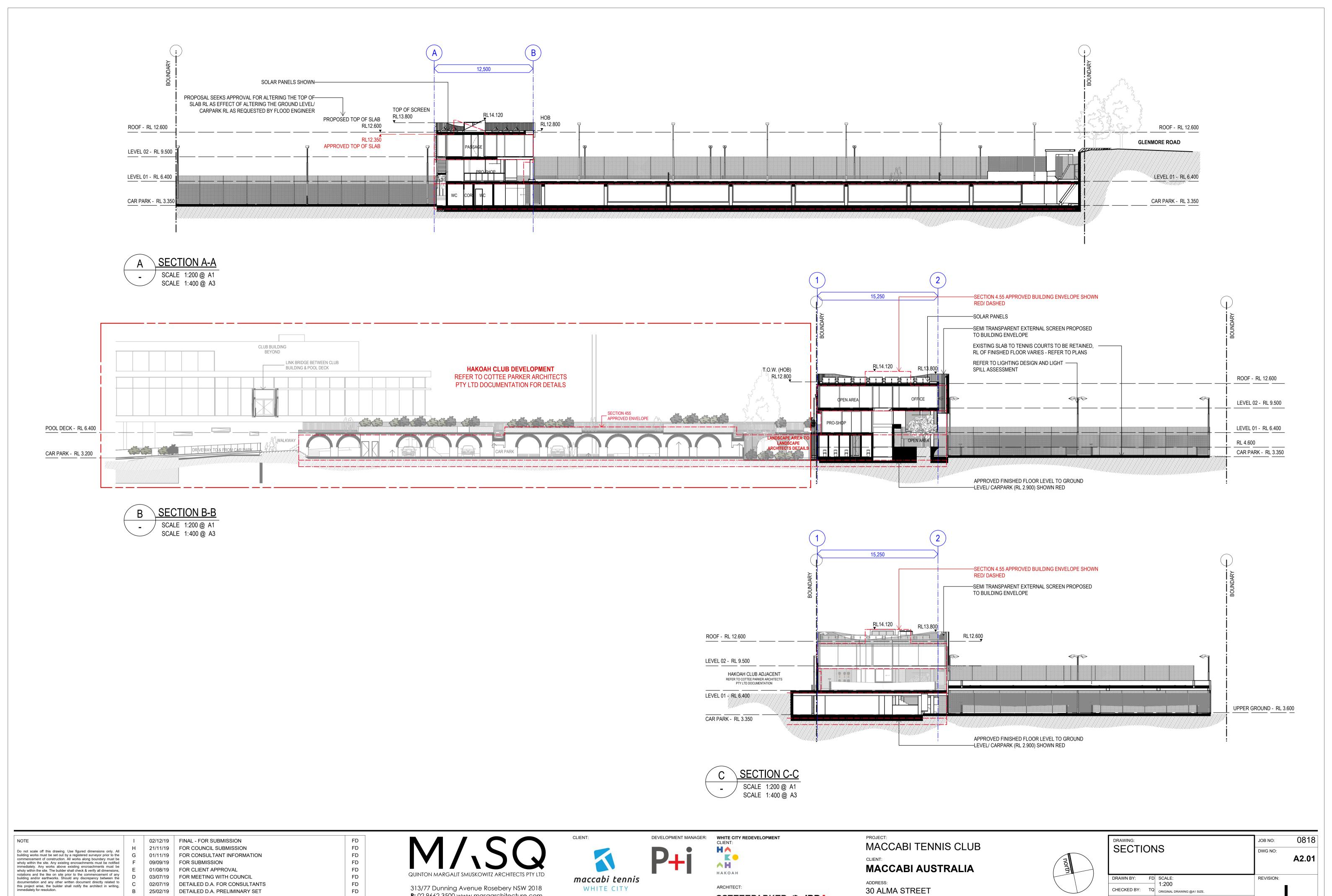
PLOT DATE:

12/2/19

DWG DATE:

June 2019

DA



This work is not to be copied or reproduced in any form without the prior written permission of the author. This document has been prepared solely for the purposes intended.

25/02/19 DETAILED D.A. PRELIMINARY SET

A 19/06/18 D.A. FOR CLIENT INFORMATION

Date

Ву

P: 02 9662 3500 www.masqarchitecture.com

nominated architect Ted Quinton - reg no 6880

PADDINGTON NSW 2021

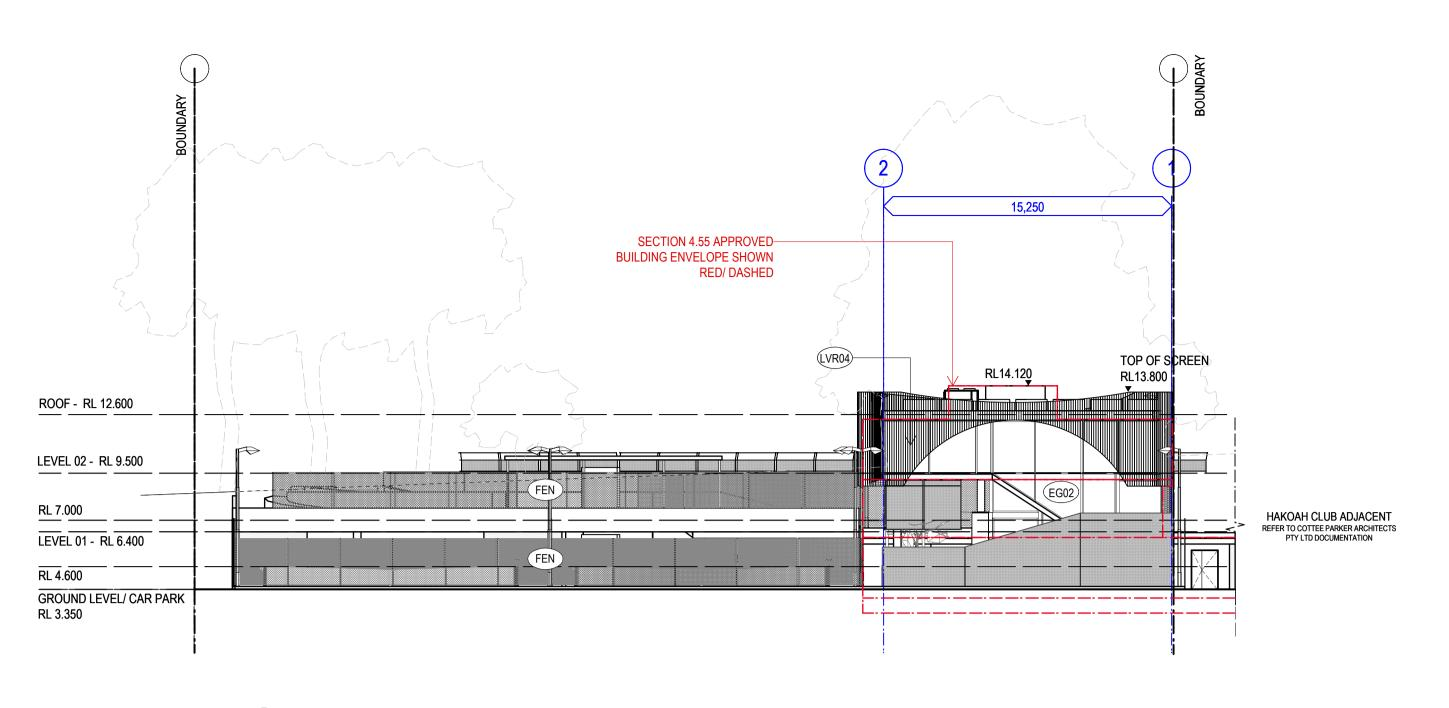
PLOT DATE:

12/2/19

DWG DATE:

June 2019

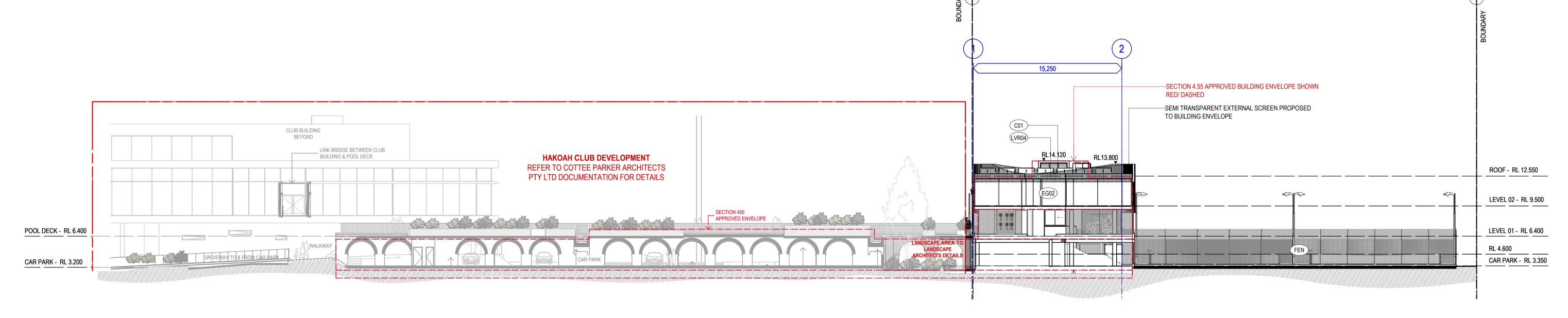
DA



INDICATIVE POSITION, SPREAD AND HEIGHT OF TREES IN GLENMORE ROAD PATH SHOWN - REFER TO ROOF - RL 12.550 LEVEL 02 - RL 9.500 HAKOAH CLUB ADJACENT REFER TO COTTEE PARKER ARCHITECTS PTY LTD DOCUMENTATION LEVEL 01 - RL 6.400 RL 4.600 CAR PARK - RL 3.350

NORTHERN ELEVATION SCALE 1:200 @ A1 SCALE 1:400 @ A3

STREET ELEVATION (SOUTHERN) - GLENMORE ROAD SCALE 1:200 @ A1 SCALE 1:400 @ A3



SOUTHERN ELEVATION SCALE 1:200 @ A1 SCALE 1:400 @ A3

#### FINISHES LEGEND / BOARD OF EXTERNAL MATERIALS AND COLOURS:





CONCRETE OFF-FORM CONCRETE



ALUMINIUM FRAMED GLASS WALL WITH POWDERCOATED FINISH



ALUMINIUM SLATTED VERTICAL SCREENING, FIXED BLADES LOUVRE SYSTEM





TENNIS COURT FENCE WIRE FENCE TO MATCH EXISTING

NOTE	1	02/12/19	FINAL - FOR SUBMISSION	FD
	Н	21/11/19	FOR COUNCIL SUBMISSION	FD
Do not scale off this drawing. Use figured dimensions only. All building works must be set out by a registered surveyor prior to the	G	01/11/19	FOR CONSULTANT INFORMATION	FD
commencement of construction. All works along boundary must be wholy within the site. Any existing encroachments must be notified	F	09/09/19	FOR SUBMISSION	FD
immediately. Any works above existing encroachments must be wholy within the site. The builder shall check & verify all dimensions,	Ε	01/08/19	FOR CLIENT APPROVAL	FD
notations and the like on site prior to the commencement of any building and/or earthworks. Should any discrepancy between the	D	03/07/19	FOR MEETING WITH COUNCIL	FD
documentation and any other written document directly related to this project arise, the builder shall notify the architect in writing,	С	02/07/19	DETAILED D.A. FOR CONSULTANTS	FD
immediately for resolution.	В	25/02/19	DETAILED D.A. PRELIMINARY SET	FD
This work is not to be copied or reproduced in any form without the prior written permission of the author. This document has been	Α	19/06/18	D.A. FOR CLIENT INFORMATION	FD
prepared solely for the purposes intended.	No.	Date	REVISION	Ву

nominated architect Ted Quinton - reg no 6880



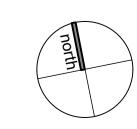












		ONS 1, 2 & 3 RN/ SOUTHERN	JOB NO: DWG NO:	0818 <b>A3.01</b>
DRAWN BY:	FD		REVISION:	
CHECKED BY:	TQ	1:200 ORIGINAL DRAWING @A1 SIZE.		

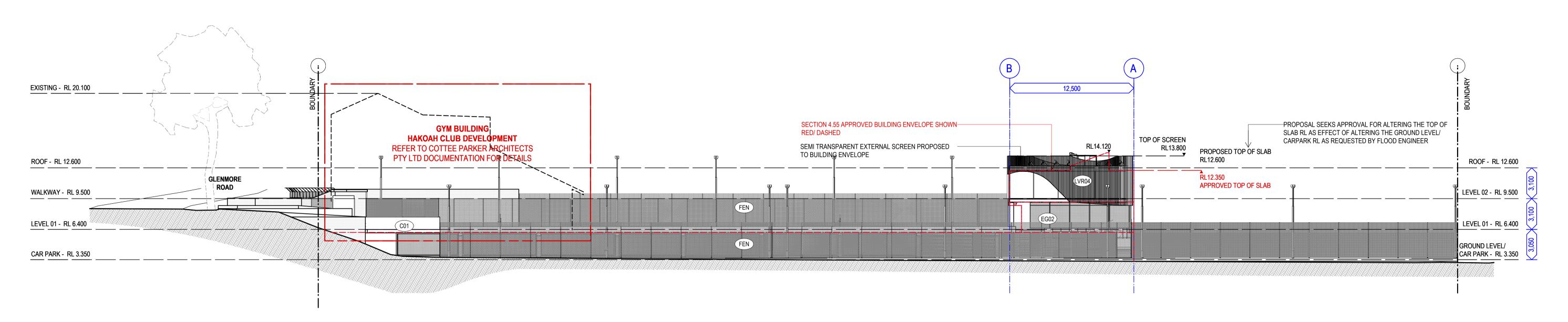
DWG DATE: June 2019

DA

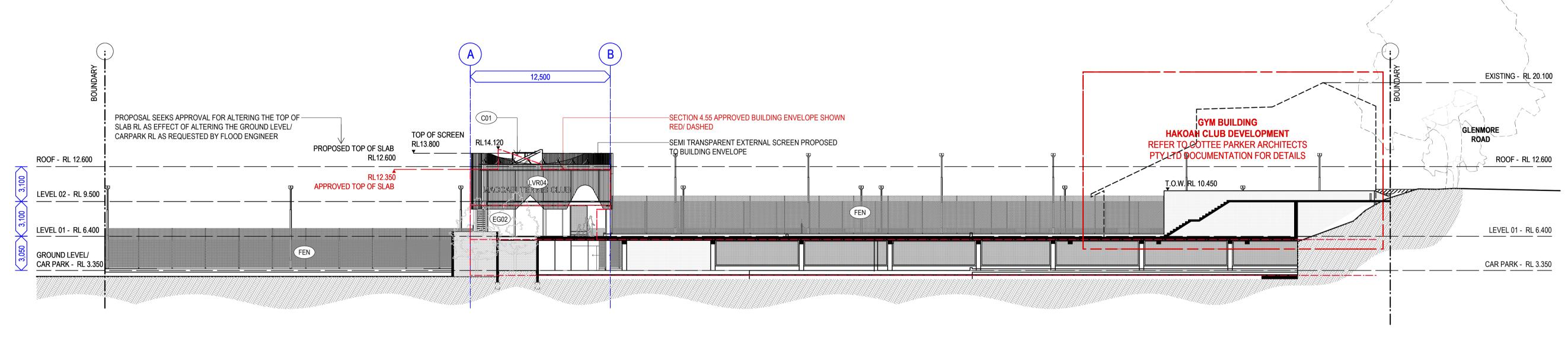
ADDRESS:

PADDINGTON NSW 2021

PLOT DATE: 12/2/19



**EASTERN ELEVATION** SCALE 1:200 @ A1 SCALE 1:400 @ A3





#### FINISHES LEGEND / BOARD OF EXTERNAL MATERIALS AND COLOURS:



CONCRETE OFF-FORM CONCRETE



**GLAZING** ALUMINIUM FRAMED GLASS WALL WITH POWDERCOATED FINISH



**EXTERNAL SCREEN** ALUMINIUM SLATTED VERTICAL SCREENING, FIXED BLADES LOUVRE SYSTEM





TENNIS COURT FENCE WIRE FENCE TO MATCH EXISTING

			,	
NOTE	1	02/12/19	FINAL - FOR SUBMISSION	FD
Do not scale off this drawing. Use figured dimensions only. All	Н	21/11/19	FOR COUNCIL SUBMISSION	FD
building works must be set out by a registered surveyor prior to the	G	01/11/19	FOR CONSULTANT INFORMATION	FD
commencement of construction. All works along boundary must be wholy within the site. Any existing encroachments must be notified	F	09/09/19	FOR SUBMISSION	FD
immediately. Any works above existing encroachments must be wholy within the site. The builder shall check & verify all dimensions,	Е	01/08/19	FOR CLIENT APPROVAL	FD
notations and the like on site prior to the commencement of any building and/or earthworks. Should any discrepancy between the	D	03/07/19	FOR MEETING WITH COUNCIL	FD
documentation and any other written document directly related to this project arise, the builder shall notify the architect in writing,	С	02/07/19	DETAILED D.A. FOR CONSULTANTS	FD
immediately for resolution.	В	25/02/19	DETAILED D.A. PRELIMINARY SET	FD
This work is not to be copied or reproduced in any form without the prior written permission of the author. This document has been	Α	19/06/18	D.A. FOR CLIENT INFORMATION	FD
prepared solely for the purposes intended.	No.	Date	REVISION	Ву

313/77 Dunning Avenue Rosebery NSW 2018

P: 02 9662 3500 www.masqarchitecture.com

nominated architect Ted Quinton - reg no 6880





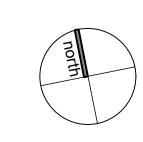




MACCABI TENNIS CLUB **MACCABI AUSTRALIA** ADDRESS:

30 ALMA STREET

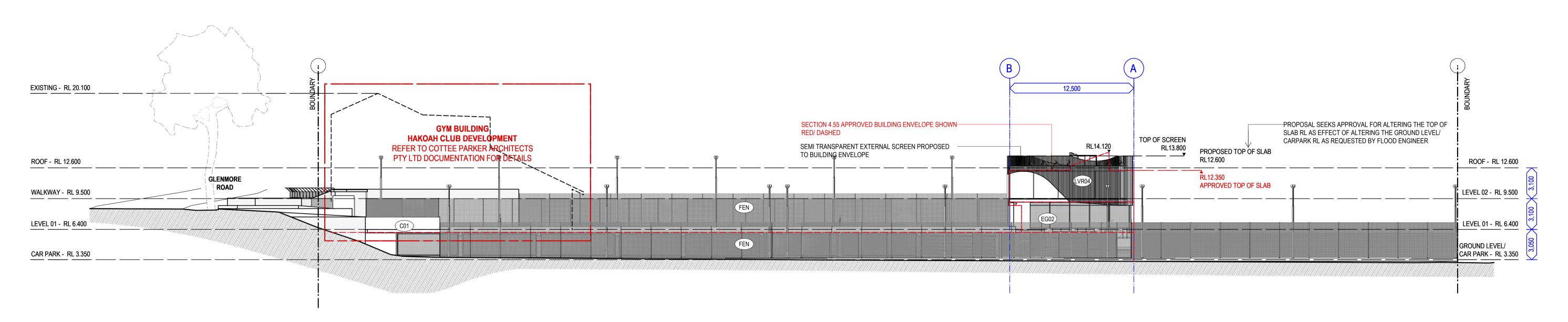
PADDINGTON NSW 2021



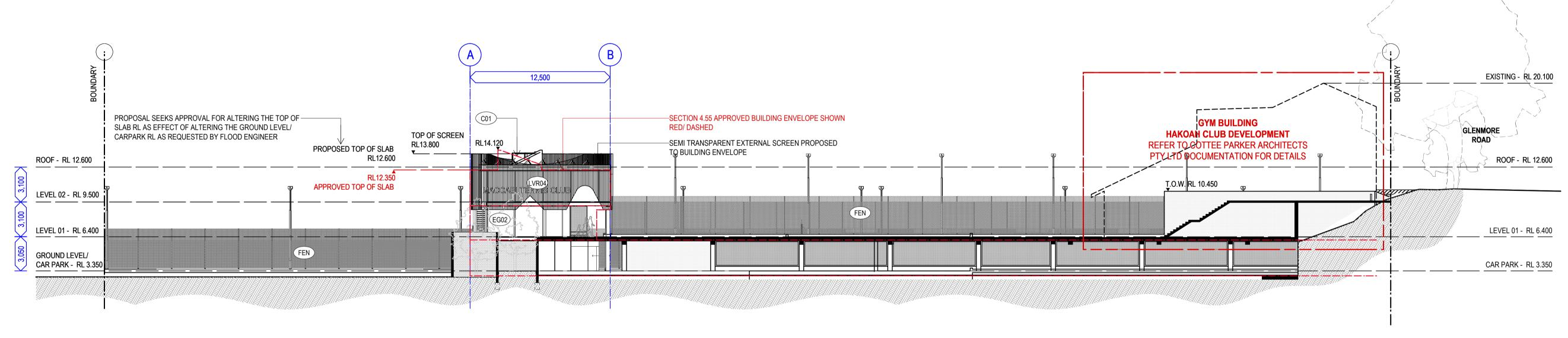
DRAWING: ELEVATI EASTERI	ON 4 & 5 V/ WESTER	RN	JOB NO:
	-		
DRAWN BY: FD			REVISION
CHECKED BY: TQ	1:200 ORIGINAL DRAWING @A1 SIZE.		
TYPE: <b>DA</b>	DWG DATE: June 2019	PLOT DATE: 12/2/19	

S:\003 PROJECTS\Maccabi Tennis\0818\Dwg\Vectorworks\Development Application\0818\_Elevations.vwx

A3.02




**EASTERN ELEVATION** SCALE 1:200 @ A1 SCALE 1:400 @ A3





## FINISHES LEGEND / BOARD OF EXTERNAL MATERIALS AND COLOURS:





CONCRETE OFF-FORM CONCRETE



**GLAZING** ALUMINIUM FRAMED GLASS WALL WITH POWDERCOATED FINISH





**EXTERNAL SCREEN** ALUMINIUM SLATTED VERTICAL SCREENING, FIXED BLADES LOUVRE SYSTEM





TENNIS COURT FENCE WIRE FENCE TO MATCH EXISTING

				1
NOTE	I	02/12/19	FINAL - FOR SUBMISSION	FD
Do not scale off this drawing. Use figured dimensions only. All	Н	21/11/19	FOR COUNCIL SUBMISSION	FD
building works must be set out by a registered surveyor prior to the	G	01/11/19	FOR CONSULTANT INFORMATION	FD
commencement of construction. All works along boundary must be wholy within the site. Any existing encroachments must be notified	F	09/09/19	FOR SUBMISSION	FD
immediately. Any works above existing encroachments must be wholy within the site. The builder shall check & verify all dimensions,	Ε	01/08/19	FOR CLIENT APPROVAL	FD
notations and the like on site prior to the commencement of any building and/or earthworks. Should any discrepancy between the	D	03/07/19	FOR MEETING WITH COUNCIL	FD
documentation and any other written document directly related to this project arise, the builder shall notify the architect in writing,	С	02/07/19	DETAILED D.A. FOR CONSULTANTS	FD
immediately for resolution.	В	25/02/19	DETAILED D.A. PRELIMINARY SET	FD
This work is not to be copied or reproduced in any form without the prior written permission of the author. This document has been	Α	19/06/18	D.A. FOR CLIENT INFORMATION	FD
prepared solely for the purposes intended.	No.	Date	REVISION	Ву



313/77 Dunning Avenue Rosebery NSW 2018

P: 02 9662 3500 www.masqarchitecture.com

nominated architect Ted Quinton - reg no 6880

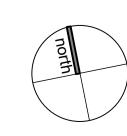






ARCHITECT:

MACCABI TENNIS CLUB **MACCABI AUSTRALIA** 30 ALMA STREET



DRAWING:	<b>—</b> .	ON 4 0 5	_	JOB NO:
		ON 4 & 5		DWG NO:
EASTE	RI	N/ WEST	FRN	
		·, · · · — · ·	<b>—</b> · ·· ·	
		.,		
DRAWN BY:	FD	SCALE:		REVISION:
DRAWN BY: CHECKED BY:				REVISION:

ADDRESS:

PADDINGTON NSW 2021

A3.02




(ALV01) NATURAL ANODIZED **ALUMINIUM** TO GLAZED FRAMES



EPC02 **EXTERNAL POWDER COAT FINISH** SABLE CORE-TEN



VB01 **EXTERNAL VENETIAN BLINDS** 



SC01 SHADE CLOTH

LT01



BWC01 **EXPOSED BLOCKWORK** 




EWT01 **EXTERNAL WALL TILE** WHITE GLAZED TILE



EP03 **EXTERNAL PAINT FINISH** TO BASKETBALL COURT



**LAMINATED TIMBER** 



C01 CONCRETE OFF-FORM CONCRETE




(MC01) **METAL CLADDING** 305 PROFILE WITH STANDING SEAM, COLORBOND MONUMENT



**PALISADE BALUSTRADE** 

BAL01





STAINLESS STEEL

SS01




BAL02 **GLASS BALUSTRADE** 



**GLAZING** GREEN TINT TRANSLUCENT GLAZING U-VALVE: 3.7 SHGC: 0.39



LV01 **AWNING LOUVRE** SYSTEM



**CONCRETE PAVER** 



(EPC01) **FINISH** 

(EG01)

**EXTERNAL POWDER-COAT** TO MATCH COLORBOND MONUMENT COLOUR

(LV02) **VERTICAL LOUVRE** SYSTEM




TF01

(PA01)




TIMBER DECKING



ET02

**EXTERNAL TILE** 



(LV03) HORIZONTAL LOUVRE **SYSTEM** 



**PERMEABLE PAVING** 

COTTEEPARKER (D) JPRA

SYDNEY **T** 61 2 9366 1133 COTTEE PARKER ARCHITECTS PTY LTD ABN 77 010 924 106 COTTEEPARKER.COM.AU



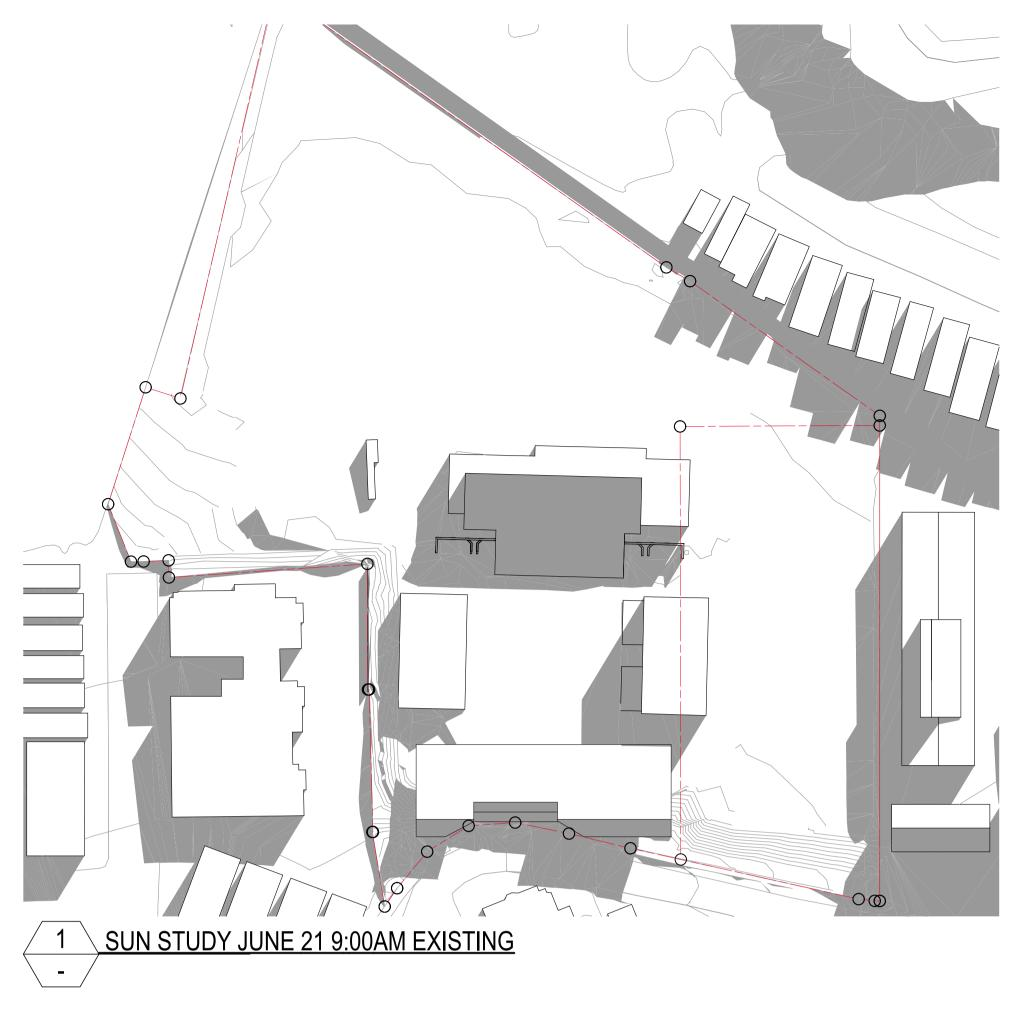


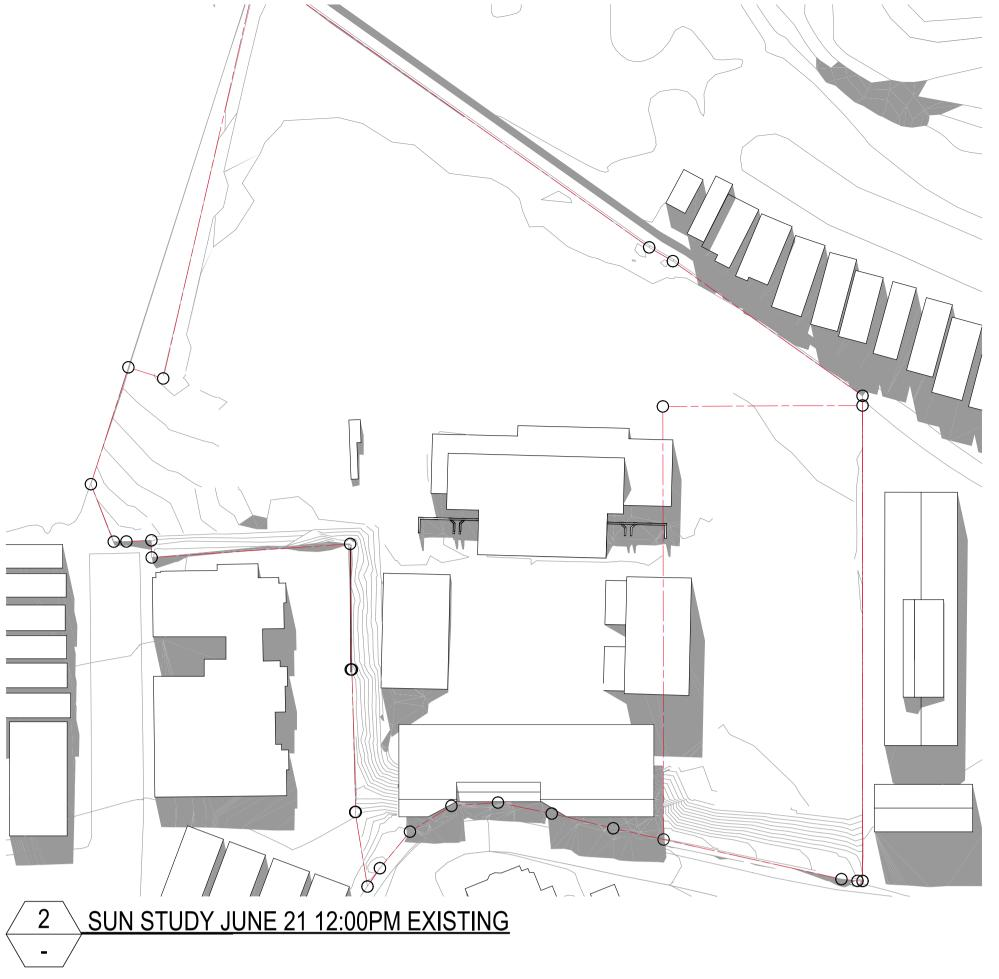


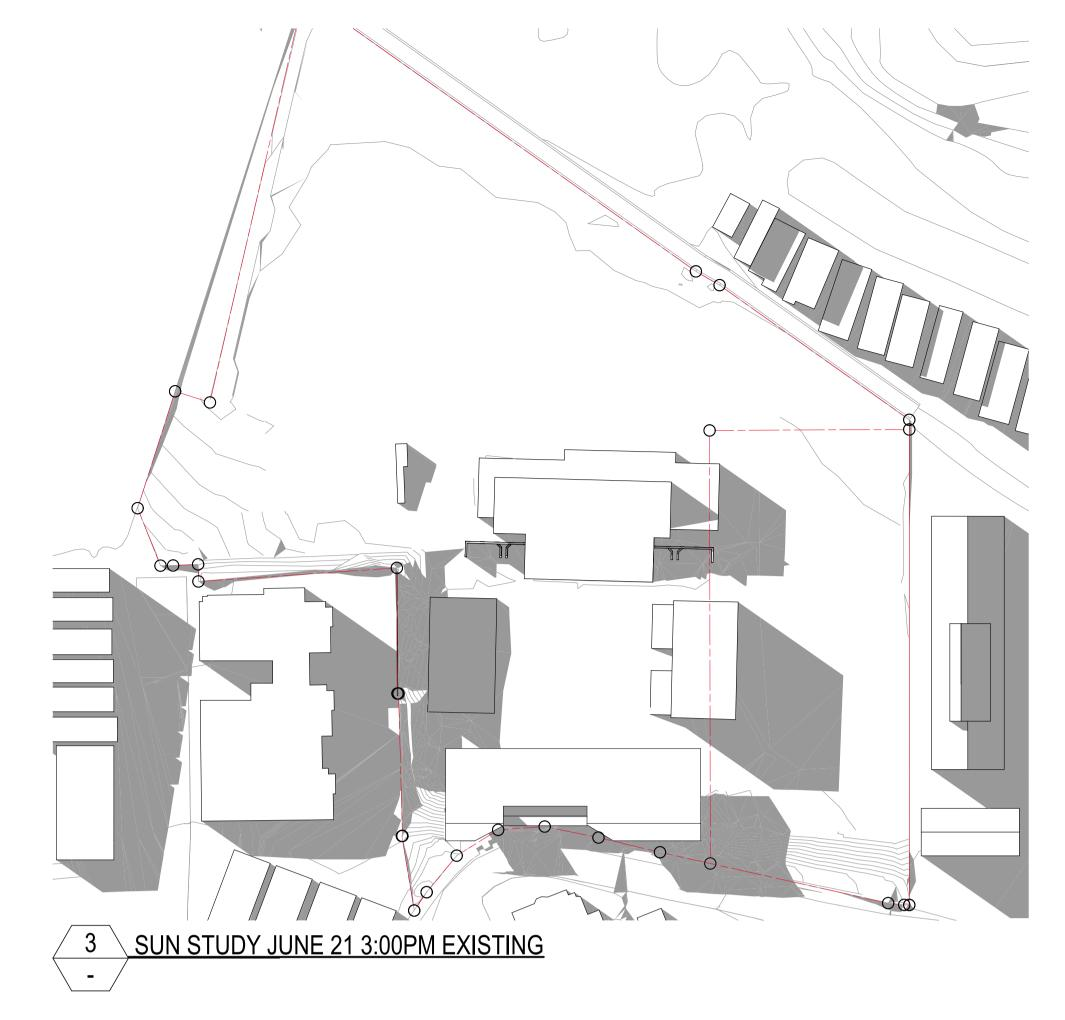


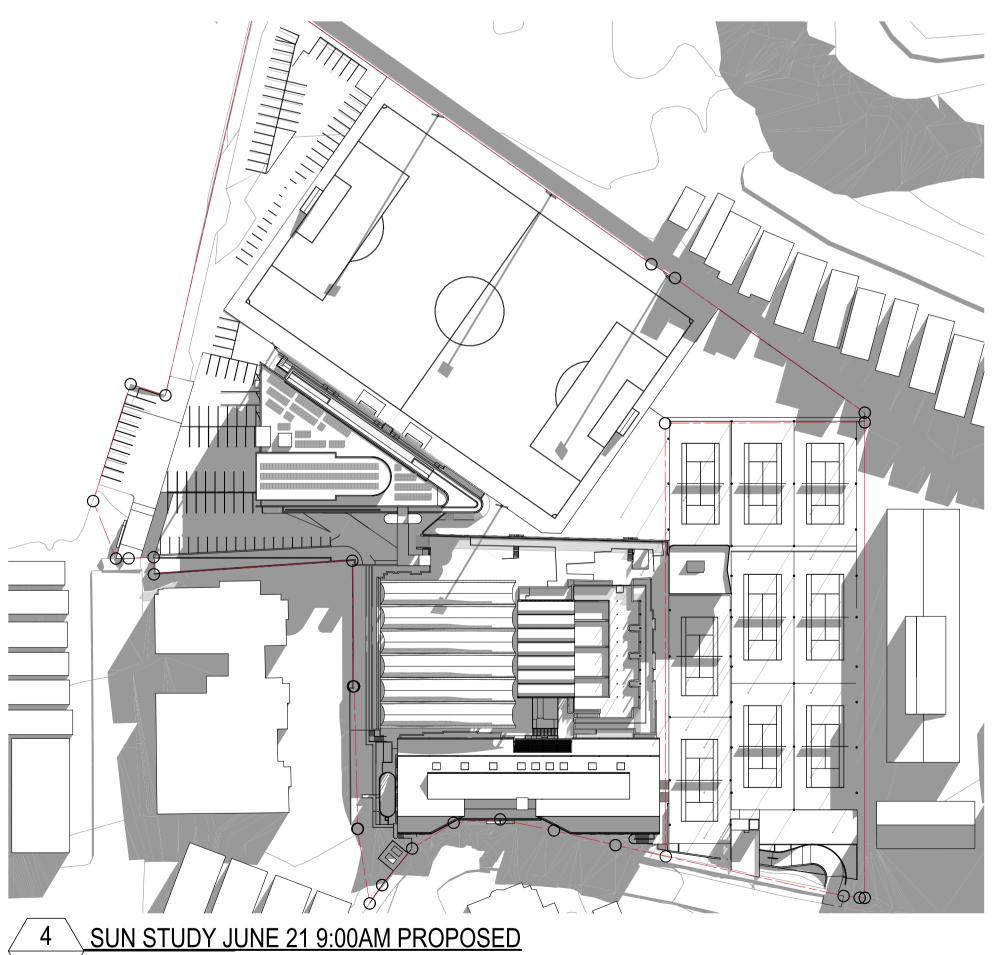
01

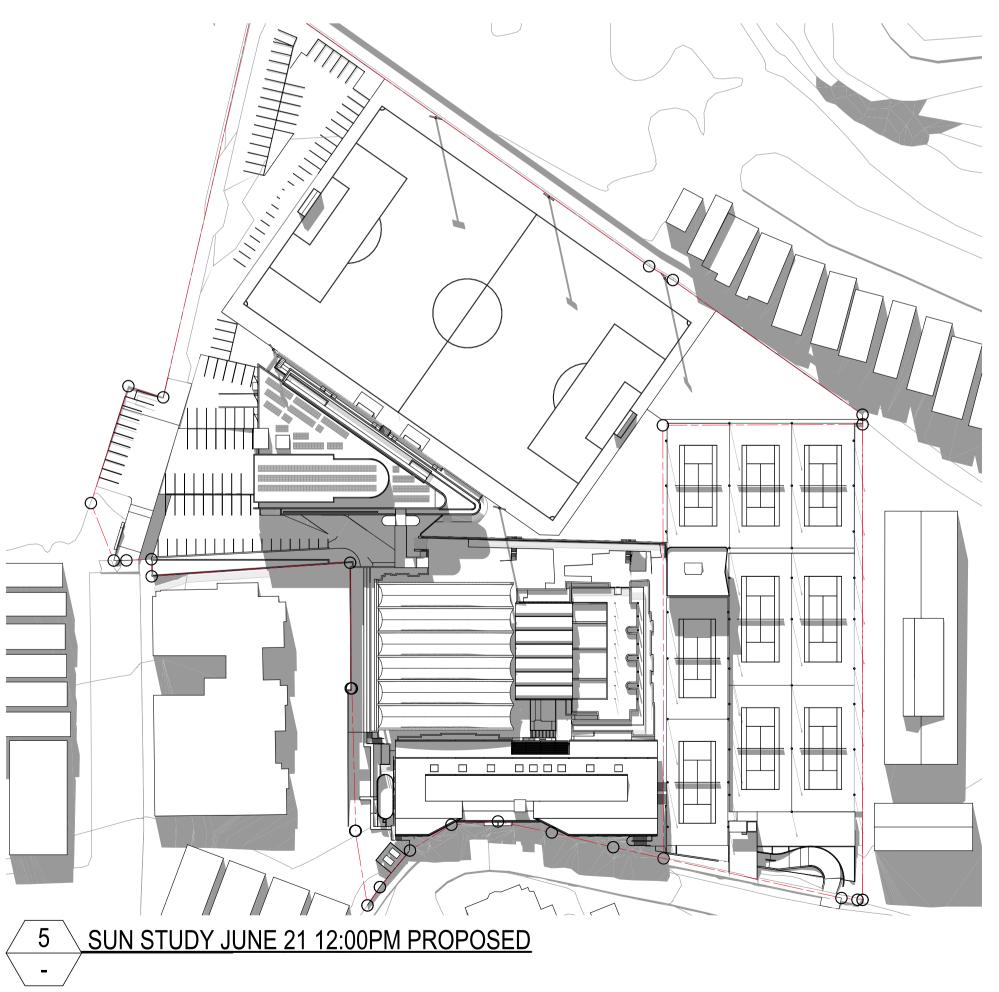
COPYRIGHT COTTEE PARKER ARCHITECTS PTY LTD

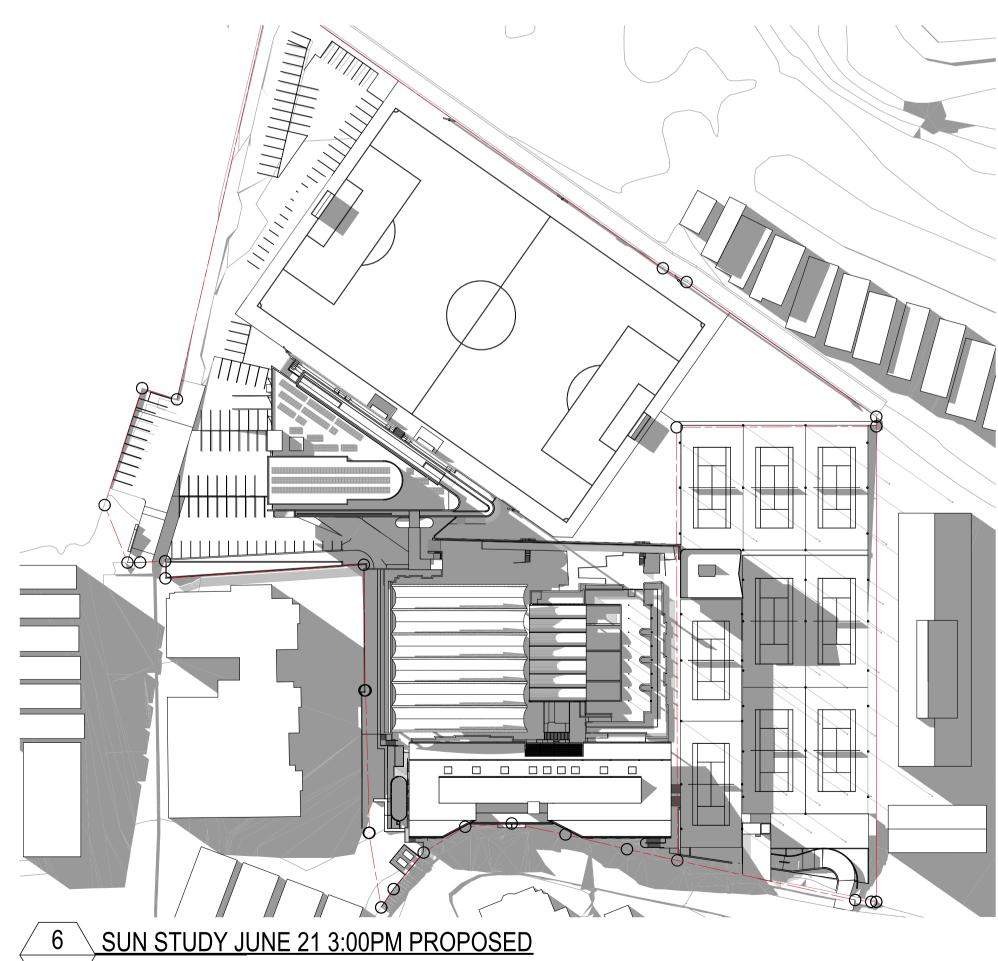






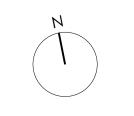






# COTTEEPARKER ()

SYDNEY
T 61 2 9366 1133
COTTEE PARKER ARCHITECTS PTY LTD
ABN 77 010 924 106
COTTEEPARKER.COM.AU



COPYRIGHT COTTEE PARKER ARCHITECTS PTY LTD

Nominated Architect Cottee Parker JPRA

CLIENT

HAKOAH





WHITE CITY REDEVELOPMENT

5669

30 ALMA STREET, PADDINGTON

A2803

CLIENT - HAKOAH CLUB

01

DRAWING TITLE

SUN STUDIES

120 LR AD AD

D. C. A. JOB NO DRAWING NO ISSUE

**DETAILED DA APPLICATION** 

